

Budget and Operating Plans Fiscal Year 2013-14

Lee • Charlotte • Collier • Hendry Glades





Fiscal Year 2013-14 Budget & Operating Plans

Prepared by:

The Office of Budget and Financial Services

Gina Doeble, CPA, Vice President, Administrative Services Tobias J. Discenza, Director, Budget and Financial Services Alexandra Kamm, Coordinator, Accounting Esther Puig Torres, Budget Analyst Patricia Fominaya, Grant/Project Accountant



8099 College Parkway Fort Myers, Florida 33919 Phone: (239) 489-9300 www.edison.edu





June 25, 2013

To the Board of Trustees of Edison State College:

Provided herein is the Edison State College Budget and Operating Plans for Fiscal Year beginning July 1, 2013 and ending June 30, 2014. This document includes the College's Operating Budget, Collegiate High Schools Budget, Capital Outlay Budget, Technology Budget, Financial Aid Budget, Financing Corporation Budget, Foundation Budget, Student Tuition and Fees, Investment Policy and Wage and Salary Schedule which require Board Approval. Additional information is also included and has been provided for informational purposes only.

This document is presented in three sections: Introduction, Financial Information and Supplemental Information. The Introduction includes this transmittal letter as well as the names of the Board of Trustees and Executive Officers of the College. The Financial Information section includes a brief narrative of highlights of the fiscal year 2014 budget along with associated charts, tables, detail budget of major fund types and graphical presentations of each fund. The Supplemental Information section includes the tuition and fee schedule, investment policy and wage and salary schedule.

College staff have critically reviewed each expense budget and revenue projections necessary to operate the College for the upcoming fiscal year. In addition, a special thank you goes out to members of the Edison State College Budget Council who spent many hours reviewing new budget requests and overseeing the budget process ensuring College resources are being utilized in the most efficient and effective manner possible. The members of the Budget Council are as follows: Dr. Patricia Land, Dr. Robert Jones, Dr. Christine Davis, Dr. Jeffrey Stewart, Dr. Erin Harrel, Ms. Gina Doeble, Mr. Ronald Dente, Ms. Tracy Reynolds, Mr. William VanGlabek, Mr. Mario Lozano. Collectively these members represent each area of the College including Administration, Staff, Faculty and Students.

The budget presented supports Edison State College's vision, values, mission and strategic priorities:

Strategic priorities

As an open-door regional State College, Edison will:

- Develop and maintain a learning-centered culture
- Provide educational pathways for under-prepared students
- Provide vibrant relevant programs
- Provide an array of effective student support services
- Identify and develop short and long-term financial, facility and technology resources of the College





Strategic priorities continued:

- Promote, develop and retain a culture that supports professional growth of faculty and staff
- Develop, maintain and enhance collaborative partnerships
- Enhance the regional image of Edison State College

Implicit in the presentation of the budget material is the administration's commitment to manage the educational and financial affairs of the College within the guidelines set forth by this document as well as Florida Statute.

We thank the Board of Trustees for their continued effort in leading Edison State College in a responsible and accountable manner. We also acknowledge the efforts of staff from all areas of the College in the development of the annual budget and operating plans.

Respectfully submitted,

Dr. Jeffery Allbritten

President

Gina Doeble

Vice President, Administrative Services





Edison State College Fiscal Year 2013-14 Budget & Operating Plans

Table of Contents

Introduction

Principal Officials
Executive Summary

Financial Information

11	General Current Fund
17	Restricted Fund
20	Auxiliary Fund
26	Financial Aid Fund
31	Plant & Capital Equipment Fund
36	Technology Budget
38	Collegiate High Schools Budget
42	Foundation Budget
45	Financing Corporation Budget

Supplemental Information

48	Tuition and Fee Schedule
57	Investment Policy
64	Wage and Salary Schedule





Edison State College Board of Trustees

Marjorie Starnes-Bilotti, Chair Lee County

Sankey E. "Eddie" Webb, III, Vice-Chair Charlotte County

Christopher T. Vernon Collier County

Brian Chapman, Jr. Lee County

Julia G. Perry Glades County

Braxton C. Rhone Lee County

Ann E. Berlam Collier County

Tristan "Tris" Chapman Hendry County

Executive Officers

Dr. Jeffery S. Allbritten, President

Dr. Henry Peel, Chief of Staff

Dr. Patricia Land, Charlotte Campus President

Dr. Robert Jones, Collier Campus President

Dr. Denis Wright, Provost and Vice President, Academic Affairs

Dr. Christine Davis, Vice President, Student Affairs and Enrollment Management

Dr. Jeffrey Stewart, Vice President, Research, Technology and Accountability

Ms. Gina Doeble, CPA, Vice President, Administrative Services

Mr. Mark Lupe, General Counsel

Mr. Matthew Holliday, Director, Governmental Relations

Mr. Kevin Miller, Executive Director, Edison State College Foundation

Ms. Teresa Morgenstern, Director of Communications and Public Information Officer





Executive Summary

This executive summary provides a brief overview of Edison State Colleges' operating plans and projected sources of funds and expenditures that make up the college budget for the fiscal year beginning July 1, 2013 and ending June 30, 2014 (FY 2014).

Budget Development

The college prepares budgets for multiple fund types. Throughout the year budgets are monitored to ensure expenditures do not exceed authorized amounts and are used for the intended and legal purpose. The college maintains an online budgetary control system to assist budget administrators with the management of their accounts. The following schedule provides an overview of the total budgets for each fund type:

	FY2014			
	Proposed			
Fund Type	Budget	FY2013 Budget ¹	Change	% Change
General Fund	\$64,232,751	\$64,759,231	(\$526,480)	-0.81%
Restricted Fund	\$4,683,873	\$5,053,468	(\$369,595)	-7.31%
Auxiliary Fund	\$1,264,345	\$1,191,400	\$72,945	6.12%
Financial Aid	\$49,657,605	\$63,173,146	(\$13,515,541)	-21.39%
Plant Fund²	\$12,981,928	\$10,116,354	\$2,865,574	28.33%
Subtotal	\$132,820,502	\$144,293,599	(\$11,473,097)	-7.95%
Collegiate High School	\$4,536,025	\$4,016,212	\$519,813	12.94%
Grand Total	\$137,356,527	\$148,309,811	(\$10,953,284)	-7.39%

¹General Fund budget as of April 30, 2013

The budget was developed to support the Mission and Vision of Edison State College and is consistent with the Strategic Plan of the College. The budget provides for the effective and efficient use of the College's resources leading to continued excellence in FY 2014





²Includes prior year carryover funds

Approval of the budget by the Board of Trustees constitutes authority for the administration to expend funds within the total dollar limit of the budget. The President of the college is authorized to make budget adjustments throughout the year as needed to meet the goals of the college, in accordance with the policies of the College Board of Trustees and the Florida State Department of Education.

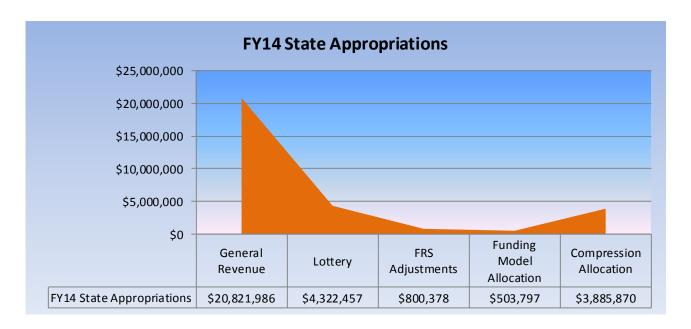
Budget Highlights

- 50.14% of the operating budget revenue is derived from student tuition and fees. The amount of \$32,204,471 represents a decrease of 5.5% from the current fiscal year 2013 budget.
- 47.23% of the operating budget revenue is derived from State Appropriations. The amount of \$30,334,488 is received from the following sources:
 - Community College Program Fund (CCPF) \$24,684,923, this is a 18.56% increase from the 2013 appropriation. This amount includes \$3.8M of the \$20M allocated to the 8 lowest funded colleges in order to reduce the gap between the highest and lowest funded colleges.
 - **Lottery Funds** \$5,649,565, this is a 30.70% increase from the 2013 appropriation.
- The overall increase in State operating funds this year for Edison State College is \$5,190,045 or 20.64%.
- \$3,000,000 in remodel/renovation funding and \$1,160,754 maintenance funding was allocated to the College

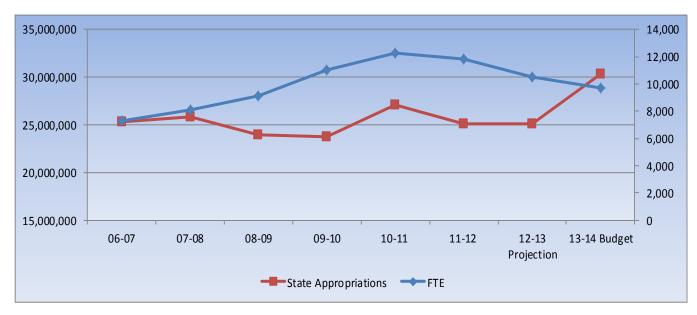
The chart on the following page illustrates the breakdown of the fiscal year 2014 State Appropriations allocation for Edison State College:







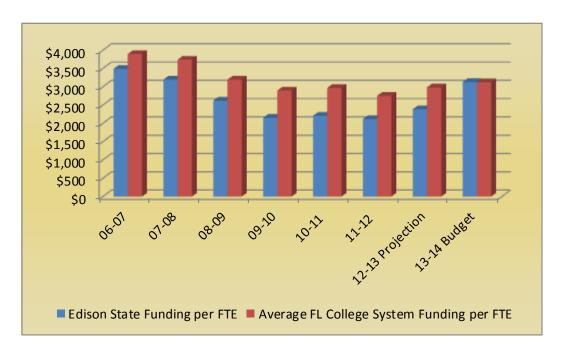
State funds received per FTE for FY14 is projected to be \$3,128, an increase of 31% from the previous year. This is due in large part to the additional \$3.8M received for compression allocation. Although Edison has experienced an enrollment decline in the last year, our enrollment is up 33.5% since the 2006-07 fiscal year. During this time period our FTE hit a high in 2010-11 of 12,262 and a low in 2006-07 of 7,266. The projected enrollment in FY14 is 9,699 FTE. This is illustrated in the graph below:







The graph below compares Edison State College to the Florida College System average state funding per FTE:



Budget Development

During budget development, the primary assumptions made in order to prepare the "base" operating budget included the following:

- An enrollment decrease of 8%
- A 3% tuition increase
- A 7% increase in health insurance rates

The following chart shows the major items that negatively impacted the budget:

Total	\$5,034,666
Increase in Fringe Benefits - FY14 over FY13	\$550,762
Mandatory Increases FY14	\$535,778
Additional 5% Enrollment Decrease-FY13	\$1,856,184
8% Enrollment Drecrease FY14	\$2,091,942





Although the College received an additional \$5.1M in state funding, a number of budget reduction measures were instituted to cover the items shown in the previous chart as well as to honor recommended new initiatives. These reductions include:

- A 10% reduction in base operating budgets \$1.2M
- A transfer out of Facility related expenses \$750k
- Removal of campus contingency budgets \$135k

Budget Council

In preparation of the Fiscal Year 2014 budget, the Edison State College Budget Council, which is comprised of representatives from faculty, staff, administration and students, was presented with over 70 new budget requests totaling over \$2.8M. Through a collaborative effort the Council recommended to the President the inclusion of 32 requests in the budget. The following is a breakdown of the requests presented to the Council:

	Requested		Included	d in Budget
_	#	\$	#	\$
Institutional Support	26	618,799	9	323,965
Academic Affairs	28	935,213	12	405,616
Student Affairs	18	512,720	10	213,244
Research, Technology and Accountability	4	758,224	3	750,000
Grand Total	76	2,824,956	34	1,692,825

Personnel Requests	58	1,458,675	25	746,044
Non-Personnel Requests	18	1,366,281	9	946,781
Grand Total	76	2,824,956	34	1,692,825 *

^{*}Funding for the approved requests comes from a variety of different sources including operating, auxiliary and technology budgets.





General Current Fund

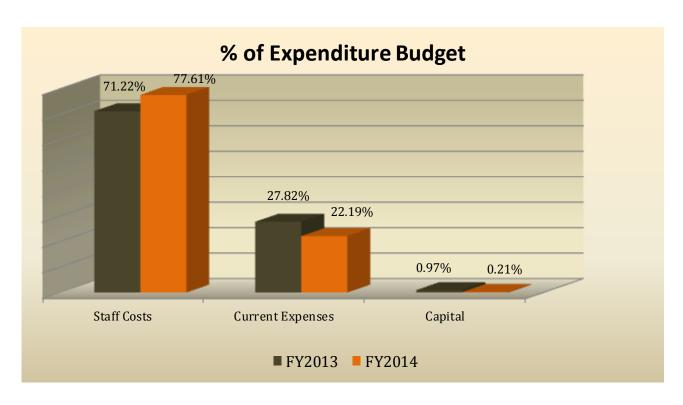
The General Current Fund, often referred to as the Current Operating Fund or the Current Unrestricted Fund, is used to account for economic resources that may be used to accomplish the primary and supporting objectives of the college. The only restrictions on the resources of this fund are those imposed by law, regulation or the budget. Resources accounted for in this fund have no restrictions imposed by external agencies and it is anticipated that such resources will be utilized in the near term. All direct instructional activities of the college are accounted for in this fund or in the Restricted funds. All state general revenues and lottery funds are reported in this fund.

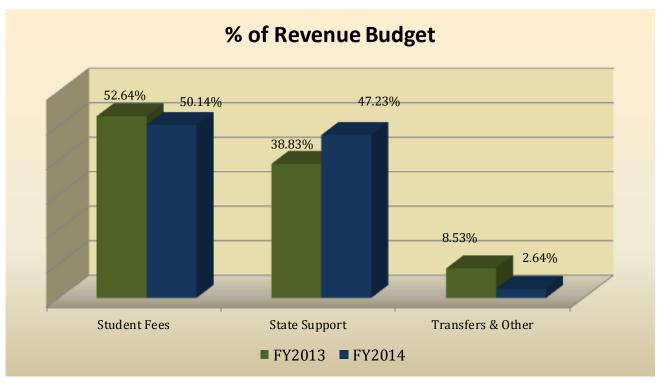






Comparison of FY2013 to FY2014









Sources of Funds

Revenue	FY14 Budget	FY13 Revised	
		Budget ¹	% Change
Student Fees	\$32,204,471	\$34,087,826	-5.5%
Support from State Govt.	30,334,488	25,144,443	20.6%
Support from Fed. Govt.	118,634	129,108	-8.1%
Gifts, Contributions, Grants & Contracts	О	251,616	-100.0%
Sales & Services	327,300	245,473	33.3%
Transfers In	103,975	342,818	-69.7%
Other Sources	938,824	265,415	253.7%
Prior Year Fund Balance ²	205,059	4,292,532	-95.2%
TOTAL REVENUES	\$64,232,751	\$64,759,231	-o.8%
Uses of F	unds		
Expenses			
Staff Costs			
Administrative Staff	\$4,794,958	\$4,293,543	11.7%
Instructional Staff	14,870,121	14,125,497	5.3%
Other Professional Staff	7,425,772	6,840,343	8.6%
Tech., Clerical & Trade Staff	5,353,598	4,803,298	11.5%
Instructional & Other Prof. Temporary Staff [Adjuncts]	6,851,197	6,741,518	1.6%
Student Employment	441,068	470,698	-6.3%
Benefits	10,111,717	8,845,170	14.3%
Total Staff Costs	\$49,848,431	\$46,120,067	8.1%
Current Expenses			
Travel	\$523,858	\$695,355	-24.7%
Operating Expenses	3,828,923	6,378,834	-40.0%
Rental - Facilities & Equipment	441,172	492,433	-10.4%
Insurance	818,139	823,980	-0.7%
Utilities			-0.7% -5.4%
Contract Services	2,177,400	2,301,015 5,950,366	-5.4% -12.8%
Other Expenses	5,190,741		
Transfers Out	31,406 0	15,390	104.1%
Contingency	_	49,009	-100.0%
Reserve for Technology/Furniture & Equipment	400,000 840,000	700,000 607,366	-42.9%
Total Current Expenses	\$14,251,639	\$18,013,747	38.3% -20.9%
Total Current Expenses	\$14,251,039	\$10,013,747	-20.970
Capital Expenditures			
Capital and Equipment Expenditures	\$132,681	\$625,417	-78.8%
Total Capital Expenditures	\$132,681	\$625,417	-78.8%
TOTAL EVDENDITLIDES & TRANSCERS	¢64.202 ==-	ø6 	c 90/
TOTAL EXPENDITURES & TRANSFERS	\$64,232,751	\$64,759,231	-o.8%

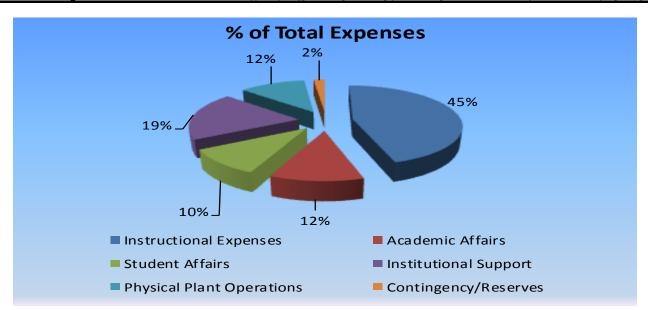
¹ As of April 30, 2013

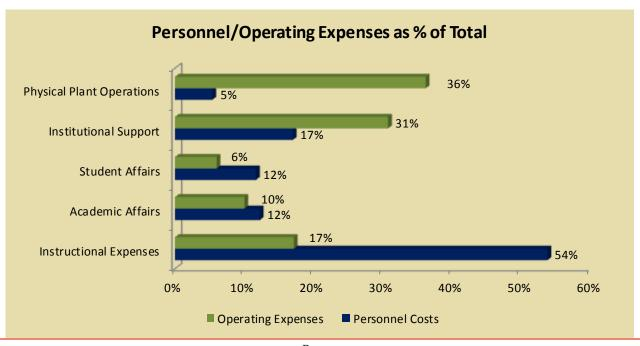




² Prior Year Fund Balance not calculated until after year end

	Personnel	Operating	Capital		
	Costs	Expenses	Expenses	Reserves	Total
Instructional Expenses	26,765,118	2,229,490	4,500		28,999,108
Academic Affairs	6,099,298	1,302,171	O		7,401,469
Student Affairs	5,819,692	780,716	27,000		6,627,408
Institutional Support	8,472,118	3,996,720	54,000		12,522,838
Physical Plant Operations	2,692,205	4,702,542	47,181		7,441,928
Contingency/Reserves	О	О	О	1,240,000	1,240,000
Total Expenses	49,848,431	13,011,639	132,681	1,240,000	64,232,751











	Personnel	Operating	
	Costs	Expenses	Total
School of Business & Technology	2,652,170	121,003	2,773,173
School of Health Professions	5,891,596	946,064	6,837,660
School of Arts & Sciences	13,369,737	440,860	13,810,597
School of Education	1,244,671	161,153	1,405,824
College and Career Readiness	3,183,332	138,432	3,321,764
Edison Online	2,359,894	388,121	2,748,015
Total Expenses	28,701,400	2,195,633	30,897,033





Estimated Beginning Fund Balance as of 7/1/2013	10,119,050
---	------------

Revenue (not including prior year carry forward)

64,232,751

Total Estimated Funds Available	74,351,801
Personnel Expenses	(49,848,431)
Operating Expenses	(14,251,639)
Capital Expenses	(132,681)
Total Estimated Disbursements	(64,232,751)

Estimated Fund Balance as of 6/30/2014	10,119,050
Board Designated Reserves 4,109,617 (Disaster Recovery/Continuity of Operations, Building Maintenance & Repair Reserves)	
Reserves for Student & Staff Development and Retention, Technology Upgrades 2,000,000	
Total Estimated Unallocated Fund Balance as of 6/30/2014	4,009,433

Percent of Estimated Unallocated Fund Balance as of 6/30/2014 to estimated funds available

5.39%





^{*}State Board Rule: Fund Balance Minimum 5.0%

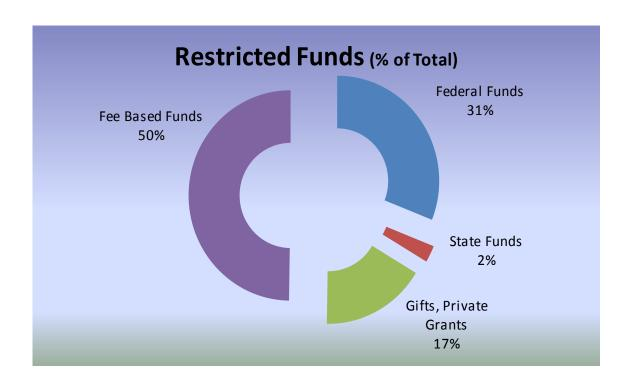
Current Restricted Fund

The Current Restricted Fund is used to account for economic resources that may be used to accomplish the primary and supporting objectives of the college, however, such resources have been restricted by the donors or other *outside* agencies. Local Board of Trustees may not create restricted funds, the restrictions must be imposed by agencies or individuals outside the college.













	Total	Personnel	Operating	Total
_	Revenue	Expense	Expense	Expense
<u>Federal Grants</u>				
Upward Bound	\$149,429	\$149,429	\$ 0	\$149,429
Student Support Services	² 35,757	235,757	0	235,757
Carl D. Perkins Grant	145,320	145,320	О	145,320
FL Regional Consortium for Technology	25,000	O	25,000	25,000
Rookery Bay Research Grant	505,631	505,631	0	505,631
College Work Study	301,844	301,844	0	301,844
National Science Foundation	90,236	0	90,236	90,236
Total Federal Funding	\$1,453,217	\$1,337,981	\$115,236	\$1,453,217
State Grants				
Quick Response Training: Algenol	\$34,990	\$ 0	\$34,990	\$34,990
Quick Response Training: JRL Ventures	86,715	0	86,715	86,715
Total State Funding	\$121,704	\$0	\$121,704	\$121,704
Gifts, Private Grants & Contracts				
Academic Improvement Trust Fund	\$178,100	\$45,997	\$132,103	\$178,100
ESC Foundation Staff	488,816	483,816	5,000	488,816
Gallery Endowment	81,294	77,294	4,000	81,294
United Way	16,700	7,296	9,404	16,700
Crime Scene Technology Gift	7,794	0	7,794	7,794
Learning Resources Gift	3,995	O	3,995	3,995
Upward Bound Support: Darden Gift	2,000	0	2,000	2,000
Total Gifts, Private Grants & Contracts Fund	\$778,699	\$614,403	\$164,296	\$778,699
Fee Based				
Student Activity Fees	2,330,252	1,642,017	688,235	2,330,252
Total Fee Based Funding	\$2,330,252	\$1,642,017	\$688,235	\$2,330,252
V				
Total Restricted Funds	\$4,683,873	\$3,594,401	\$1,089,472	\$4,683,873





Auxiliary Fund

Auxiliary enterprises are established primarily to provide non-instructional services for sale to students, faculty and staff and are generally intended to be self-supporting. The general public may be incidentally served by auxiliary enterprises, although that is not their primary purpose. Auxiliary enterprise activities contribute to and relate directly or indirectly to the mission, goals and objectives of the college. Fees charged by auxiliary enterprises are related to, but not necessarily equal to, the cost of goods or services provided. Service departments may also be accounted for in this fund if it is the policy of the college to operate the department on a self-supporting basis. Service departments are those established to serve other departments within the institution and not to serve students, staff or the general public.







Sources of Funds

<u>Sources of Funds</u>	
<u>Revenue</u>	
Bookstore Commissions	\$ 650,000
Performing Arts Hall	168,945
Pay for Print	25,000
Food Service/Vending	55,000
Connect Card	10,000
Admin Printing	254,000
Child Care	24,000
Facility Rentals	77,400
TOTAL AUXILIARY SERVICES REVENUE	\$ 1,264,345
<u>Uses of Funds</u>	
<u>Expenses</u>	
Salaries & Fringe	\$ 278,333
Travel	10,000
Operating Expenses	206,000
Rentals	179,488
Contract Services	162,000
Utilities	20,000
Capital Items	50,000
Total Operation Expenses	\$ 905,821
AUXILIARY SERVICES TRANSFERS	
Transfer to Fund 5 - Employee & Dependents Scholarships	140,000
Total Auxiliary Services Transfers	\$ 140,000
TOTAL AUXILIARY SERVICES EXPENSES	\$ 1,045,821



CONTRIBUTION TO FUND BALANCE



218,524

Schedule of Facility Use and Service Fees

Lee Campus Facility Use Fees

MULTI-PURPOSE	Max. Capacity	EXTERNAL USER	GOVERNMENT/ Non -Profit 501c3	COLLEGE CO- SPONSORED	Requirements
ROOMS	1 1		50% Discount	75% Discount	
S-117	58	\$ 175.00	\$ 87.50	\$ 43.50	Up to 4 Hours
		\$ 350.00	\$ 175.00	\$ 87.50	Full Day
AA-177	225	\$ 400.00	\$ 200.00	\$ 100.00	Up to 4 Hours
		\$ 800.00	\$ 400.00	\$ 200.00	Full Day
U-102	250	\$ 500.00	\$ 250.00	\$ 125.00	Up to 4 Hours
		\$1,000.00	\$ 450.00	\$ 225.00	Full Day
J-117/118	80	\$ 250.00	\$ 125.00	\$ 62.50	Up to 4 Hours
		\$ 500.00	\$ 250.00	\$ 125.00	Full Day
Conference Rooms		\$75.00	\$37.50	\$18.75	Up to 4 Hours
		\$150.00	\$75.00	\$37.50	Full Day
	Max.	EXTERNAL	GOVERNMENT/	COLLEGE CO-	-
AUDITORIUMS	Capacity	USER	Non -Profit 501c3	SPONSORED	Requirements
D 1 4 11 1			50% Discount	75% Discount	11 , 11
Rush Auditorium	170	\$ 250.00	\$ 125.00	\$62.50	Up to 4 Hours
		\$ 500.00	\$ 250.00	\$125.00	Full Day
A D CONTROL AND A LANG.	Max.	EXTERNAL	GOVERNMENT/	COLLEGE CO-	
LECTURE HALLS	Capacity	USER	Non -Profit 501c3	SPONSORED	Requirements
TA7. 11 TT. 11 A			50% Discount	75% Discount	D 11 /D
Walker Hall A-105	90	\$ 200.00	\$ 100.00	\$50.00	Per Use/Day
Areca Hall P-103	120	\$ 150.00	\$ 75.00	\$37.50	Per Use/Day
Hendry Hall K-143	118	\$ 150.00	\$ 75.00	\$37.50	Per Use/Day
COMPUTER/SCIENCE	Max.	EXTERNAL	GOVERNMENT/	COLLEGE CO-	
LABS**	Capacity	USER	Non -Profit 501c3	SPONSORED	Requirements
	J		50% Discount	75% Discount	
Computer/Science Labs	varies	\$ 300.00	\$ 150.00	\$75.00	Per Use/Day
	Max.	EXTERNAL	GOVERNMENT/	COLLEGE CO-	
CLASSROOMS	Capacity	USER	Non -Profit 501c3	SPONSORED	Requirements
CI.	J		50% Discount	75% Discount	
Classrooms up to 30	30	\$ 30.00	\$ 15.00	\$7.50	Per Hour
Classrooms up to 39	39	\$ 35.00	\$ 17.50	\$8.75	Per Hour
Classrooms up to 49	49	\$ 40.00	\$ 20.00	\$10.00	Per Hour
Classrooms 50+	50+	\$ 45.00	\$ 22.50	\$11.25	Per Hour
	Max	EXTERNAL	GOVERNMENT/	COLLEGE CO-	
OUTDOOR	Max.	USER	Non -Profit 501c3	SPONSORED	Requirements
	Capacity		50% Discount	75% Discount	
Outdoor Event		\$175.00	\$87.50	\$43.75	Up to 4 Hours
		\$350.00	\$175.00	\$87.50	Full Day
Parking Lots	Reservation		s will be charged at \$1.0	· · · · · · · · · · · · · · · · · · ·	
J		. 0			





Charlotte Campus Facility Use Fees

MULTI-PURPOSE ROOMS	Max. Capacity	EXTERNAL USER	GOVERNMENT/ Non -Profit 501c3 50% Discount	COLLEGE CO- SPONSORED 75% Discount	Requirements
Cafeteria (O-112)	150	\$75.00	\$37.50	\$18.75	Up to 4 Hours
		\$150.00	\$75.00	\$37.50	Full Day
Charlotte Room (O-116)	24	\$100.00	\$50.00	\$25.00	Up to 4 Hours
		\$200.00	\$100.00	\$50.00	Full Day
Multi-Purpose Room (O-117)	49	\$150.00	\$75.00	\$37.50	Up to 4 Hours
		\$250.00	\$125.00	\$62.50	Full Day
Conference Room (O- 118)	12	\$75.00	\$37.50	\$18.75	Up to 4 Hours
		\$150.00	\$75.00	\$37.50	Full Day
	Max.	EXTERNAL	GOVERNMENT/	COLLEGE CO-	Requirements
AUDITORIUMS	Capacity	USER	Non –Profit 501c3 50% Discount	SPONSORED 75% Discount	
Auditorium (O-124)	280	\$300.00	\$150.00	\$75.00	Up to 4 Hours
		\$600.00	\$300.00	\$150.00	Full Day
Auditorium Lobby (O- 121)	150	\$75.00	\$37.50	\$18.75	Full Day; Free with Auditorium Use
CLASSROOMS	Max. Capacity	EXTERNAL USER	GOVERNMENT/ Non -Profit 501C3 50% Discount	COLLEGE CO- SPONSORED 75% Discount	Requirements
Classrooms up to 30	30	\$ 30.00	\$ 15.00	\$7.50	Per Hour
Classrooms up to 39	39	\$ 35.00	\$ 17.50	\$8.75	Per Hour
Classrooms up to 49	49	\$ 40.00	\$ 20.00	\$10.00	Per Hour
Classrooms 50+	50+	\$ 45.00	\$ 22.50	\$11.25	Per Hour
COMPUTER/SCIENCE LABS**	Max. Capacity	EXTERNAL USER	GOVERNMENT/ Non -Profit 501C3 50% Discount	COLLEGE CO- SPONSORED 75% Discount	Requirements
Computer/Science Lab	varies	\$300.00	\$150.00	\$75.00	Per Use/Day
OUTDOOR	Max. Capacity	EXTERNAL USER	GOVERNMENT/ Non -Profit 501C3 50% Discount	COLLEGE CO- SPONSORED 75% Discount	Requirements
Outdoor Event		\$175.00	\$87.50	\$43.75	Up to 4 Hours
		\$350.00	\$175.00	\$87.50	Full Day
Tennis Courts (Per Court)		\$20.00	\$10.00	\$5.00	Up to 4 Hours
		\$40.00	\$20.00	\$10.00	Full Day
Volleyball Court		\$30.00	\$15.00	\$7.50	Up to 4 Hours
		\$60.00	\$30.00	\$15.00	Full Day
Basketball Court (Per Cou	rt)	\$20.00	\$10.00	\$5.00	Up to 4 Hours
		\$40.00	\$20.00	\$10.00	Full Day
Racquetball Court (Per Co	ourt)	\$10.00	\$5.00	\$2.50	Up to 4 hours
		\$20.00	\$10.00	\$5.00	Full Day
Parking Lots	Reservation	on of parking lot	s will be charged at \$1.0	oo per parking spot	in designated lot.





Collier Campus Facility Use Fees

MULTI-PURPOSE	Max.	EXTERNAL	GOVERNMENT/	COLLEGE CO-	Requirements
ROOMS	Capacity	USER	Non -Profit 501c3	SPONSORED	
			50% Discount	75% Discount	
J-103 AND J-104	120	\$350.00	\$175.00	\$87.50	Up to 4 Hours
		\$700.00	\$350.00	\$175.00	Full Day
J-103 OR J-104	60	\$200.00	\$100.00	\$50.00	Up to 4 Hours
		\$400.00	\$200.00	\$100.00	Full Day
M-201	112	\$350.00	\$175.00	\$ 87.50	Up to 4 Hours
		\$700.00	\$350.00	\$175.00	Full Day
N-148	115	\$350.00	\$175.00	\$ 87.50	Up to 4 Hours
		\$700.00	\$350.00	\$175.00	Full Day
Cafeteria	125	\$75.00	\$37.50	\$18.75	Up to 4 Hours
		\$150.00	\$75.00	\$37.50	Full Day
Conference Room		\$75.00	\$37.50	\$18.75	Up to 4 Hours
		\$150.00	\$75.00	\$37.50	Full Day
	Max.	EXTERNAL	GOVERNMENT/	COLLEGE CO-	Requirements
AUDITORIUMS	Capacity	USER	Non -Profit 501c3	SPONSORED	
			50% Discount	75% Discount	**
Auditorium	244	\$300.00	\$150.00	\$75.00	Up to 4 Hours
		\$600.00	\$300.00	\$150.00	Full Day
CI ACCD COME	Max.	EXTERNAL	GOVERNMENT/	COLLEGE CO-	Requirements
CLASSROOMS	Capacity	USER	Non -Profit 501c3	SPONSORED	
Cl			50% Discount	75% Discount	D 11
Classrooms up to 30	30	\$ 30.00	\$ 15.00	\$7.50	Per Hour
Classrooms up to 39	39	\$ 35.00	\$ 17.50	\$8.75	Per Hour
Classrooms up to 49	49	\$ 40.00	\$ 20.00	\$10.00	Per Hour
Classrooms 50+	50+	\$ 45.00	\$ 22.50	\$11.25	Per Hour
COMPUTER/	Max.	EXTERNAL	GOVERNMENT/	COLLEGE CO-	D
SCIENCE LABS**	Capacity	USER	Non –Profit 501c3 50% Discount	SPONSORED 75% Discount	Requirements
Computor/Coiongo			50% Discoulit	75% Discoulit	
Computer/Science Lab	varies	\$300.00	\$150.00	\$75.00	Per Use/Day
Lau		EXTERNAL	GOVERNMENT/	COLLEGE CO-	
OUTDOOR EVENTS	Max.	USER	Non -Profit 501c3	SPONSORED	Requirements
OCHDOOKLVENIS	Capacity	USER	50% Discount	75% Discount	Requirements
OUTDOORS		\$175.00	50% Discount	/D/W Discount	Up to 4 Hours
COIDOON		\$350.00			Full Day
Parking Lots	Reservation		vill be charged at \$1.00	ner narking snot in	
I di Kilig Lots	Nesei vatioii	or parking lots v	viii de chargeu at \$1.00	per parking spot in	uesignateu iot.





Hendry/Glades Facility Use Fees

STUDENT LOUNGE	Max. Capacity	EXTERNAL USER	GOVERNMENT/ Non -Profit 501c3 50% Discount	COLLEGE CO- SPONSORED 75% Discount	Requirements
A-119		\$100.00	\$50.00	\$25.00	Up to 4 Hours
		\$200.00	\$100.00	\$50.00	Full Day
CLASSROOM W/	Max.	EXTERNAL	GOVERNMENT/	COLLEGE CO-	Requirements
VIDEO	Capacity	USER	Non –Profit 501c3	SPONSORED	
CONFERENCING			50% Discount	75% Discount	
A-106		\$75.00			Up to 4 Hours
		\$150.00			Full Day
	Max.	EXTERNAL	GOVERNMENT/	COLLEGE CO-	Requirements
CLASSROOMS	Capacity	USER	Non -Profit 501c3	SPONSORED	
			50% Discount	75% Discount	
Classrooms up to 30	30	\$ 30.00	\$ 15.00	\$7.50	Per Hour
Classrooms up to 39	39	\$ 35.00	\$ 17.50	\$8.75	Per Hour
Classrooms up to 49	49	\$ 40.00	\$ 20.00	\$10.00	Per Hour
Classrooms 50+	50+	\$ 45.00	\$ 22.50	\$11.25	Per Hour
CONFERENCE	Max.	EXTERNAL	GOVERNMENT/	COLLEGE CO-	D
ROOM	Capacity	USER	Non -Profit 501c3	SPONSORED	Requirements
Α.			50% Discount	75% Discount	II. to II.
A-110		\$75.00			Up to 4 Hours
		\$150.00	COMPANIATE	COLLEGE	Full Day
OUTDOOD EVENTS	Max.	EXTERNAL	GOVERNMENT/	COLLEGE CO-	D
OUTDOOR EVENTS	Capacity	USER	Non -Profit 501c3	SPONSORED	Requirements
OUTDOORG		0	50% Discount	75% Discount	Un to . House
OUTDOORS		\$175.00			Up to 4 Hours
		\$350.00			Full Day

College Wide Service Fees

SERVICE FEES	Fee	Requirements
Technical Support	\$35.00	Per Hour
Basic Audio/Visual Set Up Fee	\$35.00	EACH ROOM
Custodial Services	\$25.00	Per Hour
Security	\$35.00	Per Hour
Lab Tech Fee	\$35.00	Per Hour
ADDITIONAL SERVICES	AT COST	

- Hendry/Glades Events with IT and Security needs will be charged a 4 hour minimum for these service fees.
- Additional services provided to support an event will be billed back at cost (i.e. additional utility costs, room set up changes, audio/visual equipment not readily available in room, mowing, equipment rental, ant control, etc.). Estimates will be provided at time of reservation.
- Lab Tech Fees may be required with the use of computer and/or science labs.

Any damages to the rooms or equipment will be billed back to the respective party at the rate it costs to repair or replace.





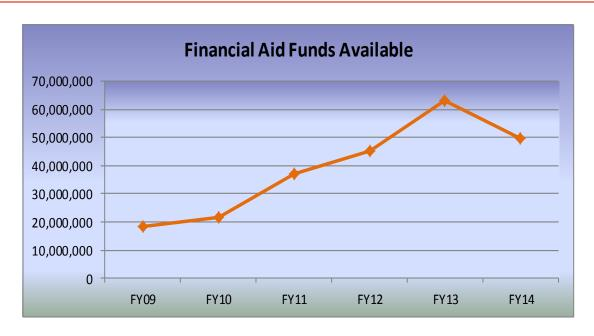
Student Financial Aid Funds

Student Financial Aid is made available through multiple funding sources, which include Federal, State and Institutional funds. Federal funds account for the majority of the aid available for student financial assistance through PELL grants and Federal Student Loans. State funds consist primarily of the Florida Bright Futures Program. In addition to Federal and State aid, the College contributes Institutional funds that include Foundation Scholarships, financial aid fees and short term loans. Separate accounts are maintained, which indicate the source of funds and restrictions, if any.









Although the College has seen a decline of 21.71% in available financial aid funds compared to last year, the total amount over FY09 is up 171.32%.

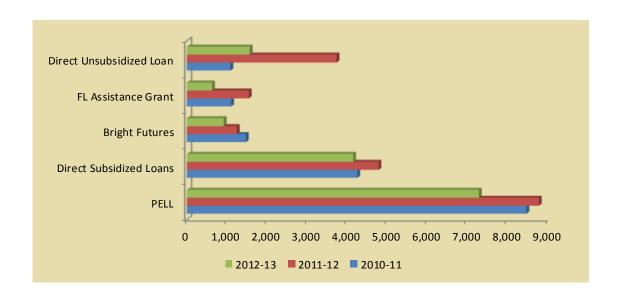
- Fee based funds, those which are derived from the financial aid fee, have increases 11.32% over the prior year. This is a result of the projected tuition increase for fiscal year 2014 and prior year carryover funds.
- Federal funds have decreased 22.61% over last year due a reduction of PELL grant funds and Federal direct loans.
- State funds have decreased 10.66% due to an decrease in the availability of Florida Bright Futures scholarships.





	Students with Financial Aid	Total Enrolled Students	% of Students Receiving Aid	Average Award Amount
2010 - 2011	11,432	24,459	46.7%	4,762
2011 - 2012	11,382	23,479	48.5%	5,686
2012 - 2013	9,536	21,713	43.9%	4,968

5 Largest Award Types (# of Students)							
2010-11 2011-12 2012-13							
PELL	8,429	8,738	7,248				
Direct Subsidized Loans	4,231	4,757	4,127				
Bright Futures	1,465	1,241	919				
FL Assistance Grant	1,101	1,541	628				
Direct Unsubsidized Loan	1,083	3,717	1,560				





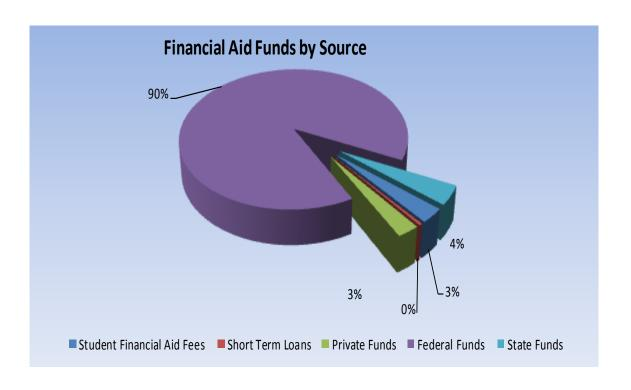


		Revenue	Dis	sbursements
STUDENT FINANCIAL AID FEES				
Funds Received	\$	1,102,153		
Projected Fund Balance as of 6/30/13		400,000		
Project HOPE Scholarships				300,000
Presidential Scholars				320,000
Living and Learning Scholarships				200,000
Students of Promise				232,153
Edison Cares Grant				100,000
Child Care Grant				50,000
Fine Arts/Student Govt./Other Scholarships				75,000
Baccalaureate Access Scholarships				150,000
Student Support Services				75,000
Total Student Financial Aid Fees	\$	1,502,153	\$	1,502,153
<u>Institutional Funds</u>				
PRIVATE FUNDS				
Funds Received	\$	1,325,100		
Outside Donor Restricted Scholarships				281,850
Foundation Donor Restricted Scholarships				506,625
Academic				180,000
Annually Funded Scholarships				126,700
Need-Based Scholarships				48,200
Project HOPE				104,400
Honors Scholarships				65,075
Bruel Work Grant				12,250
Total Private Funds	\$	1,325,100	\$	1,325,100
SHORT-TERM LOANS				
Short -Term Loans Available	\$	200,000	\$	200,000
Total Short-Term Loans	\$	200,000	\$	200,000
DAOL ACAM DOMAN	Ψ		Ψ	
Total Institutional/Fee Based Funds	\$	3,027,253	\$	3,027,253





	Revenue		Disbursements	
<u>Federal Funds</u>				
Funds Received	\$	44,598,989		
PELL Grants				24,000,000
Ford Direct Loans				20,000,000
College Work Study				301,844
Supplemental Education Opportunity Grant				297,145
Total Federal Funds	\$	44,598,989	\$	44,598,989
State Funds Funds Received	\$	2,031,363		
Florida Bright Futures Scholarship Fund				1,200,200
Florida Student Assistant Grant				796,163
First Generation Matching Grant				35,000
Total State Funds	\$	2,031,363	\$	2,031,363
Total Financial Aid	\$	49,657,605	\$	49,657,605







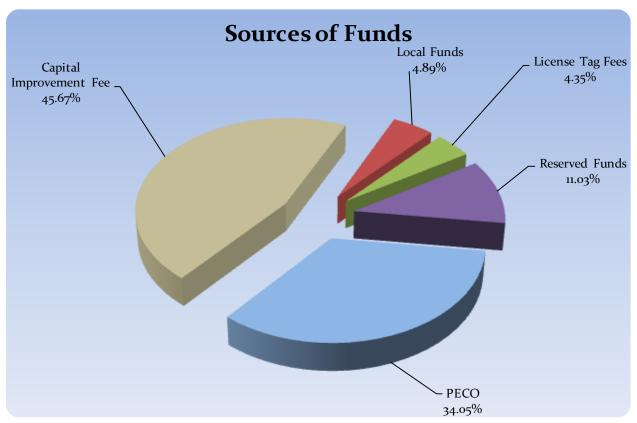
Plant and Capital Equipment Funds

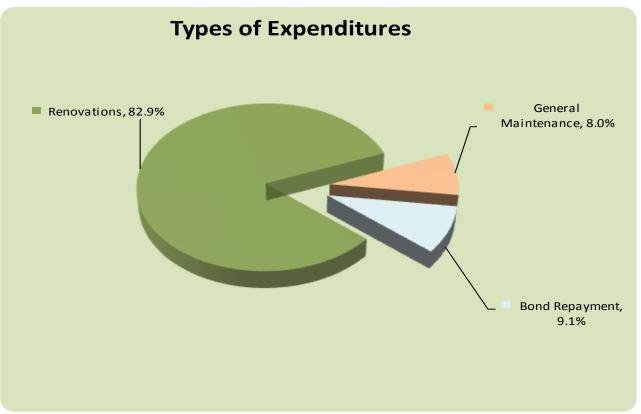
Plant & Capital Equipment Funds are a group of funds consisting of Unexpended Plant & Renewal/Replacement Funds, Retirement of Indebtedness Funds and Investment in Plant Funds. The Unexpended Plant & Renewal/Replacement Fund is used to account for resources to be used for construction, renovation and acquisition of physical property for institutional purposes. The Invested in Plant Fund is used to account for the cumulative costs, net of depreciation, of plant assets and associated liabilities. Investment in plant fund assets include land, buildings, other structures & improvements, furniture & equipment, books & films and construction in progress.







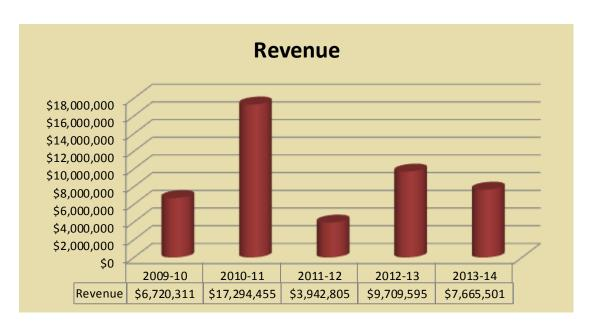








	Est. Beginning	5			Ending	
Type of Funds	Fund	Projected	Projected	Available	Estimated	Fund
	Balance	Revenue	Interest	Funds	Expenditures	Balance
Capital Improvement Fee						
Capital Improvement Fees	7,436,642	2,817,000	29,000	10,282,642	3,409,535	6,873,107
Local Funds						
Performing Arts Hall Agreement	533,935	567,747	0	1,101,682	1,101,682	0
License Tag Fees						
SBE Bonds 2008A	734,553	0	0	734,553	734,553	0
Cash Flow Through	124,274	120,000	0	244,274	217,500	26,774
Reserved Funds						
Furniture & Equipment Replacement	1,166,957	0	0	1,166,957	375,000	791,957
Parking Lot Improvement/Repair	1,317,144	0	0	1,317,144	277,443	1,039,701
PECO						
FY11 Gen Ren/Rem, Site Improvement & Acq	787,375	0	0	787,375	787,375	0
FY12 Gen Ren/Rem, Site Improvement & Acq	574,283	0	0	574,283	574,283	0
FY13 Gen Ren/Rem, Site Improvement & Acq	1,102,260	0	0	1,102,260	1,102,260	0
FY13 Rem/Ren Collier	908,763	0	0	908,763	903,997	4,766
FY14 Gen Ren/Rem, Site Improvement & Acq	0	3,000,000	0	3,000,000	2,614,787	385,213
Maint/Repairs/Safety (SOD) - District	133,514	1,160,754	0	1,294,268	883,513	410,755
Total	\$14,819,700	\$7,665,501	\$29,000	\$22,514,201	\$12,981,928	\$9,532,273







	Capital				PECO FY11	PECO FY12	PECO FY13	PECO FY13	PECO FY14	SOD	
	Improvement	BBM PAH	License	Reserved	District	District	District	Collier	PECO FY14	FY12-14	Total
	Fees	Ticket Sales 1	Tag Fees	Funds 2	Balance	Balance	Balance	Balance	District	Balance	Funds
Total Funds	10,282,642	1,101,682	978,827	2,484,101	787,375	574,283	1,102,260	903,997	3,000,000	1,294,268	22,509,435
Estimated Expenditures	3,409,535	1,101,682	952,053	652,443	787,375	574,283	1,102,260	903,997	2,614,787	883,513	12,981,928
Fund Balance Projects	6,873,107	-	26,774	1,831,658	-	-	-	-	385,213	410,755	9,527,507
College Wide											
College-Wide Minor Projects					59,314	34,800					94,114
Civil Rights Review Remediation			117,500		דינולנ	54,000	82,500				200,000
College-Wide Furniture Replacement			11/,,,000	375,000			02,500				375,000
College-Wide Parking Lot Upgrades				200,000							200,000
SREF Renovations			100.000	200,000							,
Total College Wide Projects		0	100,000	FEF 000	F0 214	34,800	82,500	0	0	0	100,000
Lee Campus	0	0	217,500	575,000	59,314	34,000	02,500	0	U	0	969,114
Lee Collegiate High School (T)	9 ====										0 ====
	8,722		.0 06 .								8,722
Lee Classroom Building (U)	106,622	(0	18,869								125,491
BBM PAH Seat Replacement (M)		1,101,682			0.6						1,101,682
IT Server Room Upgrade (G)					728,061					_	728,061
General Maintenance and Repairs										567,414	567,414
Taeni Hall Cafeteria Remodel (S)	570,000										570,000
Hendry Hall Renovation (K-143)						167,626					167,626
Humanities Hall Window Replacement (L)						136,683					136,683
Humanities Hall Black Box Theater Renovation (L)						100,000					100,000
Humanities Hall Classroom Upgrades (L)						49,721					49,721
Humanities Hall HVAC (L)						85,453	694,547				780,000
Gresham Hall HVAC (B)							125,000				125,000
Student Services Renovation (Q & S)	1,500,000										1,500,000
IT Window Replacement (G)							150,000				150,000
IT HVAC (G)							50,213		424,787		475,000
IT Roof (G)									150,000		150,000
Leonhardt Hall HVAC (H)									375,000		375,000
Leonhardt Hall Window Replacement (H)									150,000		150,000
Leonhardt Hall Roof (H)									150,000		150,000
Leonhardt Hall Electrical Upgrades (H)									100,000		100,000
Gresham Hall HVAC & Hatch (B)									75,000		75,000
Gresham Hall Roof (B)									160,000		160,000
Robinson Hall Roof (I)									200,000		200,000
Hendry Hall Roof (K)									200,000		200,000
Humanities Hall Roof (L)									350,000		350,000
Royal Palm/Sabal/Areca/Howard Hall HVAC (N,O,P,Q)	0	(0	0.00		0.7	0			250,000		250,000
Total Lee Campus	2,185,344	1,101,682	18,869	0	728,061	539,483	1,019,760	0	2,584,787	567,414	8,745,400





	Capital				PECO FY11	PECO FY12	PECO FY13	PECO FY13	PECO FY14	SOD	
	Improvement	BBM PAH		Reserved	District	District	District	Collier	PECO FY14	FY12-14	Total
	Fees	Ticket Sales ¹	Tag Fees	Funds 2	Balance	Balance	Balance	Balance	District	Balance	Funds
Total Funds	10,282,642	1,101,682	978,827	2,484,101	787,375	574,283	1,102,260	903,997	3,000,000	1,294,268	22,509,435
Estimated Expenditures	3,409,535	1,101,682	952,053	677,443	787,375	574, <u>2</u> 83	1,102,260	903,997	1,489,787	883,514	12,981,928
Fund Balance	6,873,107	-	26,774	1,806,658	-	-	-	-	1,510,213	410,754	9,527,507
Collier Campus											
Student Services Building (M)	30,815										30,815
Building A Remodel			715,684					480,459			1,196,143
Campus-Wide Minor Projects								52,480			52,480
General Maintenance and Repairs										172,416	172,416
Campus-Wide EFIS System Repairs								350,000			350,000
Dental/Childcare Sidewalk Repair				18,943				16,057			35,000
Directional Signage								5,000			5,000
Total Collier Campus	30,815	0	715,684	18,943	0	0	0	903,997	0	172,416	1,841,854
<u>Charlotte Campus</u>											
Nursing Simulation Lab	18,376										18,376
General Maintenance and Repairs										122,749	122,749
Repair/Replace Water Fountains									20,000		20,000
Parking Lot & Sidewalk Upgrades				58,500							58,500
Total Charlotte Campus	18,376	0	0	58,500	0	0	0	0	20,000	122,749	219,625
Hendry-Glades Campus											
General Maintenance and Repairs										20,934	20,934
Cashier Window									10,000		10,000
Total Hendry-Glades Campus	0	0	0	0	0	0	0	0	10,000	20,934	30,934
Other Expenditures											
Bond Payments	1,175,000										1,175,000

¹ A portion of proceeds from Barbara B. Mann Performing Arts Hall ticket sales





² Reserved funds include Furniture & Equipment Replacement, Parking Lot Improvement and Dental Lab Improvement funds

 $^{^{\}rm 3}$ Public Education Capital Outlay (PECO) Remodel, Renovation and Maintenance Allocations

Technology Budget

The Technology budget is developed in order to identify items that are considered to be high priority. Each year an analysis of technology at the College, including use of current resources and need for future resources is conducted in order to increase efficiency and effectiveness. Funding for these items is made available through technology fees.







Projected Technology Fund Balance July 1, 2013	\$637,000
Recurring:	
Refresh of Technology (Computers/Servers)	\$250,000
Non-Recurring:	
Collier Network Infrastructure	\$100,000
VoIP Engineering and Rollout	\$50,000
Lee Campus FY14 Technology Requests	\$62,000
Charlotte Campus FY14 Technology Requests	\$15,000
Hendry Glades FY14 Technology Requests	\$27,000
Reserves	\$133,000
Total	\$637,000





Collegiate High Schools

Edison Collegiate High Schools are publicly-funded early college high schools committed to educational innovation and academic excellence as it prepares students to become critical thinkers and productive global citizens. The high schools are created through a charter with the local school districts. Teachers, staff and the extended school community are dedicated to providing educational equality in a caring environment. Exemplary pedagogical techniques address the needs and abilities of all students, and community service opportunities integrate learning with real life issues. Edison State College operates two Collegiate High Schools, one on the Charlotte campus and one on the Lee Campus. Funding for the high schools comes primarily from the Florida Education Finance Program (FEFP).







Edison Collegiate High School - Charlotte Campus

			Capital	
	Operating	Restricted	Outlay	Total
SOURCES OF FUNDS	Budget	Budget	Budget	Budget
State Funding	2,048,092			2,048,092
Federal Funding		40,000		40,000
Capital Funding			100,000	100,000
Food Service Sales		70,000		70,000
Total Funds Available	\$2,048,092	\$110,000	\$100,000	\$2,258,092
USES OF FUNDS				
Staff Costs				
Instruction	637,146			637,146
Instructional Support	57,146			57,146
Administration	239,255			239,255
Benefits	277,445			277,445
Total Staff Costs	\$1,210,992	\$0	\$0	\$1,210,992
Current Expenses				
Travel	95,000			95,000
Operating Expenses	197,000	110,000		307,000
Rentals	О		100,000	100,000
Utilities	40,000			40,000
Contract Services	46,000			46,000
Transfers Out-Indirect costs	409,100			409,100
Transfers Out-Loan repayment	50,000			50,000
Total Current Expenses	\$837,100	\$110,000	\$100,000	\$1,047,100





Edison Collegiate High School - Lee Campus

			Capital	
	Operating	Restricted	Outlay	Total
SOURCES OF FUNDS	Budget	Budget	Budget	Budget
State Funding	2,067,933			2,067,933
Federal Funding		40,000		40,000
Capital Funding			100,000	100,000
Food Service Sales		70,000		70,000
Total Funds Available	\$2,067,933	\$110,000	\$100,000	\$2,277,933
USES OF FUNDS				
Staff Costs				
Instruction	519,966			519,966
Instructional Support	56,230			56,230
Administration	177,068			177,068
Benefits	233,393			233,393
Total Staff Costs	\$986,657	\$0	\$0	\$986,657
Current Expenses				
Travel	283,500			283,500
Operating Expenses	90,475	110,000		200,475
Rentals	0		100,000	100,000
Insurance	10,000			10,000
Utilities	40,000			40,000
Contract Services	42,300			42,300
Transfers Out-Indirect costs	413,587			413,587
Transfers Out-Loan repayment	75,000			75,000
Other Expenses	93,570			93,570
Contingency	18,369			18,369
Capital Items	14,475			14,475
Total Current Expenses	\$1,081,276	\$110,000	\$100,000	\$1,291,276
Total Expenditurs and Transfers	\$2,067,933	\$110,000	\$100,000	\$2,277,933





Charter School System Fees for 2013-2014

Edison Collegiate High School - Charlotte Campus

Lunch Charge - Full Pay \$3.60

Lunch Charge - Reduced \$.40

Textbook Replacement Fee Replacement Cost

Equipment Repair or Replacement Fee Repair or Replacement Cost

ID Card Replacement \$15.00

Edison Collegiate High School - Lee Campus

Lunch Charge - Full Pay \$3.60

Lunch Charge - Reduced \$.40

Textbook Replacement Fee Replacement Cost

Equipment Repair or Replacement Fee Repair or Replacement Cost

ID Card Replacement \$15.00





Edison State College Foundation Budget

Edison State College Foundation, Inc. is a component unit of the college as described in the Governmental Accounting Standards Board's (GASB) Codification of Governmental Accounting and Financial Reporting Standards, Sections 2100 and 2600. Based on the application of the GASB criteria, Edison State College Foundation, Inc. (The Foundation) is included within the Board of Trustees' reporting entity as a discretely presented component unit. This organization provides funding and services to support and foster the pursuit of higher education at the College.

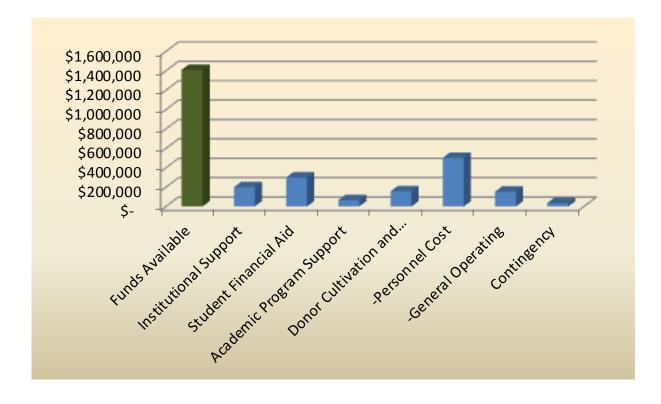






Unrestricted Funds

	Budget FY 2013-2014	5		% Increase/ Decrease
Income Authorized for Expenditure				
Operating Revenue	\$ 743,023	\$	657,510	13%
Designated Investment Income	164,400		122,500	34%
Non-Endowed Gifts	502,000		582,000	-14%
Funds Available	\$ 1,409,423	\$	1,362,010	3%
<u>Expenditures</u>				
Institutional Support	\$ 198,500	\$	185,000	7%
Student Financial Aid	299,400		390,000	-23%
Academic Program Support	65,000		65,000	ο%
Donor Cultivation and Recognition	156,000		124,000	26%
Foundation Administration				
-Personnel Cost	502,692		467,037	8%
-General Operating	152,500		87,050	75%
Contingency	35,331		43,923	-20%
Total Expenditures	\$ 1,409,423	\$	1,362,010	3%







Temporarily & Permanently Restricted Funds

	Budget	e e		% Increase/ Decrease
	FY 2013-2014	<u> </u>	2012-2013	Decrease
Income Authorized for Expenditure				
Temporarily Restricted Investment Income	\$ 353,480	\$	304,725	16%
Temporarily Restricted Non-Endowed Funds	492,200		694,700	-29%
Permanently Restricted Investment Income	687,970		610,100	13%
Permanently Restricted Academic Program Support Funds	178,100		212,700	-16%
Operating Revenue from Investments	139,000		111,000	25%
Funds Available	\$ 1,850,750	\$	1,933,225	-4%
<u>Expenditures</u>				
Endowed Scholarships	\$ 1,041,450	\$	914,825	14%
Facilities Enhancement Matching Program	0		100,000	-100%
Hendry/Glades Campaign Faculty Support	0		9,000	-100%
Hendry/Glades Sign	85,000		150,000	100%
Hendry/Glades Property Maintenance	29,200		29,200	ο%
Winkler Property Carrying Cost	48,000		56,500	ο%
Nursing Support	330,000		350,000	-6%
Barbara B Mann Performing Arts Hall	6,400		10,000	-36%
General Support	36,800		19,000	94%
Health Technologies	18,100		41,700	-57%
Humanities	57,900		53,650	8%
Rauschenberg Gallery	27,400		29,250	-6%
Science	8,100		7,400	9%
Workforce	23,400		51,700	-55%
Investment Management Fees	139,000		111,000	25%
Total Expenditures	\$ 1,850,750	\$	1,933,225	-4%





Edison State College Financing Corporation

The Financing Corporation is a direct support organization and a component unit of Edison State College. It is governed by its own independent District Board of Directors and is organized to: a) provide housing opportunities for the students of the College, b) to finance capital projects to meet current and future needs of the College, such as student housing, parking facilities, and/or other improvements; c) manage and invest funds held by it; d) operate or administer contracts for auxiliary enterprise and e) any other proper activity of the College.







General Operating Budget

	FY2014 Budget
<u>Revenue</u>	
Bandwidth Lease	310,800
Investment Income	100,000
High School Lease Revenue	200,000
Total Revenue	\$610,800
<u>Expenses</u>	
Operating Expenses	71,135
Insurance	161,724
Rentals	16,200
Contract Services	61,500
Total Expenses	\$310,559
Net Profit/(Loss)	\$200.241





Student Housing Budget

	FY2014 Budget
Rent Revenue	1,701,264
Resident Activity Fee	19,008
Application Fees	26,000
Total Revenue	\$1,746,272
Expenses	
Personnel Expenses	106,543
Operating Expenses	256,909
Utilities	251,254
Insurance	0
Contract Services	70,220
Reserves	75,000
Resident Activities	19,008
Total Expenses	\$778,934
Gross Profit/Loss (before debt service)	\$967,337
<u>Debt Service</u>	
Interest	356,428
Principal	548,350
Swap Rate	604,475
Bank Fees	9,000
Total Expenses	\$1,518,253
Net Profit/Loss (before bond funding)	-\$550,916
Funding from Bond (capitalized interest and debt service reserve):	550,916
Net Profit/Loss	\$0





Student Fees

Student fees are established by the Board of Trustees upon the recommendation of the President and are published annually in the college catalog and the college's schedule of classes. Instructional programs encompassed by these fees include college credit instruction leading to an Associate in Arts (AA), Associate in Science (AS), Bachelor's of Science (BS) and Bachelor of Applied Science (BAS) degrees, as well as Career Certificate and Applied Technology Diplomas. The State Board of Education annually adopts a standard tuition rate for the following fall term for Lower Level Credit Programs, Upper Level Credit Programs, Career Certificate and Applied Technology Diploma Programs and Adult General Education and Vocational Preparatory from which the college may vary no more than 10% below or 15% above the standard rate. In addition, the college is allowed, and has elected, to establish a separate student activity and service fee, not to exceed 10% of tuition, a financial aid fee not to exceed 5% of the total student tuition or out-of-state fees, a capital improvement fee not to exceed 20% of tuition for resident students and a technology fee not to exceed 5% of tuition. Fees charged for continuing workforce education must support the associated costs of the program. Other user fees pertaining to instructional and non-instructional services may also be established.





Resident Student Fees per Credit Hour

			Career Certificate	
	Lower Level	Upper Level	& Applied	Continuing
	Credit	Credit	Technology	Workforce
	Programs	Programs	Diploma	Education
Tuition	\$81.21	\$93.35	\$72.03	\$106.00
Financial Aid Fee	\$4.07	\$4.67	\$7.21	\$0.00
Activity Fee	\$8.13	\$9.34	\$0.00	\$0.00
Capital Improvement Fee	\$9.88	\$10.74	\$0.00	\$0.00
Technology Fee	\$4.07	\$4.67	\$3.61	\$0.00
Total	\$107.36	\$122.77	\$82.85	\$106.00
Fees for Total Academic	\$3,220.80	\$3,683.10	\$2,485.44	\$3,180.00

Non-Resident Student Fees per Credit Hour

			Career Certificate	
			& Applied	
	Lower Level	Upper Level	Technology	Continuing
	Credit	Credit	Diploma	Workforce
	Programs	Programs	Programs	Education
Tuition (Resident Portion)	\$81.21	\$93.35	\$72.03	\$106.00
Tuition (Non-Resident Portion)	\$243.79	\$508.37	\$216.08	\$0.00
Financial Aid Fee	\$16.25	\$30.09	\$28.82	\$0.00
Activity Fee	\$8.13	\$9.34	\$0.00	\$0.00
Capital Improvement Fee	\$65.00	\$120.35	\$0.00	\$0.00
Technology Fee	\$16.25	\$30.09	\$14.41	\$0.00
Total	\$430.63	\$791.59	\$331.34	\$106.00
Fees for Total Academic	\$12,918.90	\$22.545.50	\$0.040.25	\$3,180.00
Year (30 credit hours)	\$12,910.90	\$23,747.70	\$9,940.25	\$3,100.00



Year (30 credit hours)



	TESTING FEES		OTHER FEES	
	CLEP Administrative Fee	\$25.00	Student Access/ID Fee (New)	\$25.00
	SSI (Strong Interest Inventory Test)	\$12.00	Student Access/ID Fee (Replacement)	\$15.00
	Placement Test, Other FL Colleges/Universities	\$25.00	Lost Library Materials	\$42.00
	Test Proctoring, Other FL Colleges/Universities	\$40.00	Short-term Loan Application Fee (non-refundable)	\$20.00
*	NLN Mobility Test	\$70.00	Tuition Installment Plan - Process Fee non-refundable	\$5.00
	Nursing A&P Challenge Test	\$20.00	Dental Clinic Fee - Adult	\$40.00
*	Nursing HESI Test	\$65.00	Dental Clinic Fee - Child	\$25.00
	Cardiovascular Technology Program	\$35.00	Dental Clinic Periodontal Checkup - Adult	\$10.00
	Dental Hygiene Program	\$35.00	Distance Learning (Per Credit Hour)	\$20.00
	Nursing 1010 Program	\$35.00	HigherOne Replacement Card	\$20.00
	Radiologic Technology Program	\$35.00	Parking Fine	\$15.00
	Respiratory Care Program	\$35.00	Parking Fine- Handicapped	\$50.00
	EMS/Paramedic Program	\$35.00	Parking Fee (Per Credit Hour)**	\$2.00
*	PERT Retest Fee	\$10.00	**Not applicable to Edison Online courses	
			Graduation Processing Fee	\$20.00
	APPLICATION FEES		Convenience Fee	\$6.00
	Application to Edison State College - US Citizen	\$20.00	Transcript Request (each)	\$5.00
	Application to Edison State College - Non-US Citizen	\$50.00	Late Registration/payment fee	\$75.00
	Application Fee - Cardiovascular Technology Program	\$15.00		
	Application Fee - Dental Hygiene Program	\$15.00		
	Application Fee - EMS/Paramedic Program	\$15.00		
	Application Fee - Health Information Management Program	\$15.00		
	Application Fee - Nursing Program	\$15.00		
	Application Fee - Radiologic Tech. Program	\$15.00		
	Application Fee - Respiratory Care Program	\$15.00		
	Application Fee - Fire Science Program	\$325.00		





			<u>Accou</u>	<u>ınting</u>			
ACG	1001	Accounting I	\$20.00	ACG	2011	Financial Accounting II	\$20.00
*ACG	2930	Special Topics / Capstone - Accounting	\$20.00	ACG	2071	Managerial Accounting	\$20.00
*ACG	3024	Accounting for Non-Accounting Majors	\$20,00				
			<u>A</u>				
ART	1201C	Basic Design	\$35.00	ART		Ceramics II	\$35.00
ART	1203C	Three-dimensional Design	\$35.00	PGY		Photography I	\$35.00
ART	1300C	Drawing I	\$35.00	PGY		Photography II	\$35.00
ART	1301C	Drawing II	\$35.00	PGY	2410C	Photography II	\$35.00
ART	2750C	Ceramics	\$35.00				
			<u>Biologica</u>	ıl Science			
BSC	1010L	Biological Science I	\$42.00	BSC	2008C	The Biology of Behavior	\$42.00
BSC	1011L	Biological Science II	\$42.00	MCB	2010C	Microbiology	\$42.00
BSC	1050C	Man & the Environment Lab	\$42.00	OCB	2010L	Marine Biology Lab	\$42.00
BSC	1051C	Environmental Biology: So FL Lab	\$42.00	PCB	3023C	Cell Biology	\$27.00
BSC	1084C	Anatomy and Physiology	\$42.00	PCB	3043C	General Ecology with Lab	\$27.00
BSC	1093C	Anatomy & Physiology I Lab	\$42.00	PCB	3063C	Genetics	\$27.00
BSC	1094C	Anatomy & Physiology II	\$42.00				
			Danasi	ness			
FIN	2001	Business Finance		<u>ness</u> *MAN	4015	Management Canetone	£20 .00
FIN	2100	Personal Finance	\$20.00 \$20.00	MAR	4915 2011	Management Capstone Marketing Principles	\$30.00 \$20.00
*GEB	1011	Introduction to Business	\$10.00	SBM	2000	Small Business Management	\$10.00
MAN	2021	Management Principles	\$20.00	SLS	1331	Personal Business Skills	\$10.00
*FIN	3400	Financial Management I	\$20.00	ISM	3004	Information Resources / Management	\$20.00
*GEB	2930	Special Topics / Capstone - Business	\$30.00	10111	3004	mornation resources / Management	Ψ20.00
			<u>Cardiov</u>				
*CVT	1800L	Cardiovascular Pre Practicum I	\$75.00	*CVT	-	Cardiovascular Interventional Pre Practicum	\$75.00
*CVT	1801L	Cardiovascular Pre Practicum II	\$75.00	CVT	•	Cardiovascular Technology Program Insurance	\$32.50
*CVT	2420C	Invasive Cardiology I	\$75.00	*CVT	•	Cardiovascular Practicum II	\$175.00
*CVT	2421C	Invasive Cardiology II	\$75.00	*CVT		Cardiovascular Practicum III	\$175.00
*CVT	2805L	Cardiovascular Interventional Pre Practicum	\$75.00	*CVT	2842L	Cardiovascular Practicum IV	\$175.00
			Career & Coll	ege Readin	<u>ess</u>		
*EAP	0200	Speech/Listening Learning Assistance	\$40.00	*EAP	1520	Reading Learning Assistance	\$50.00
*EAP	0220	Reading Learning Assistance	\$40.00	*EAP	1540	Writing Learning Assistance	\$50.00
*EAP	0240	Writing Learning Assistance	\$40.00	*EAP	1560	Grammar Learning Assistance	\$50.00
*EAP	0260	Grammar Learning Assistance	\$40.00	*EAP	1600	English Academic Speech/Listening	\$50.00
*EAP	0300	Speech/Listening Learning Assistance	\$40.00	*EAP	1620	English Academic Reading	\$50.00
*EAP	0320	Reading Learning Assistance	\$40.00	*EAP	1640	English Academic Writing	\$50.00
*EAP	0340	Writing Learning Assistance	\$40.00	*ENC	0015	Develop Writing I	\$55.00
*EAP	0360	Grammar Learning Assistance	\$40.00	*ENC	0025	Develop Writing II	\$55.00
*EAP	0400	Speech/Listening Learning Assistance	\$40.00	*MAT	0018	Develop Mathematics I	\$55.00
*EAP	0420	Reading Learning Assistance	\$40.00	*MAT	0028	Develop Mathematics II	\$55.00
*EAP	0440	Writing Learning Assistance	\$40.00	*REA	0007	Develop Reading I	\$55.00
*EAP	0460	Grammar Learning Assistance	\$40.00	*REA	0017	Develop Reading II	\$55.00
*EAP	1500	Speech/Listening Learning Assistance	\$50.00				





			Networking/Co	mputer Sci	ience					
*CNT	1512	Wireless Network Administration	\$40.00	СОР	1822	Internet Programming - HTML	\$40.00			
*CTS	2120	Computer & Network Security (Security +)	\$40.00	COP	2172	Advanced Visual Basic	\$40.00			
*CTS	2142	Introduction to Project Management	\$40.00	COP	2228	Advanced C++	\$40.00			
CGS	1000	Data Processing Concepts	\$40.00	COP	2360	C# Programming I	\$40.00			
CGS	1100	Microcomputer Skills	\$40.00	COP	2362	C# Programming II	\$40.00			
CGS	2260	Computer Hardware & Software Maint.	\$40.00	COP	2701	Database Programming	\$40.00			
CIS	2321	Data Systems & Management	\$40.00	COP	2800	JAVA Programming	\$40.00			
CNT	1000	Networking Essentials	\$40.00	*CTS	2334	Microsoft Windows Servers	\$40.00			
COP	1000	Intro to Computer Programming - Visual Basic	\$40.00	*CTS	2321	Linux Internet Servers	\$40.00			
COP	1224	Programming with C++	\$40.00	*CTS	2655	Internet Working w/ Cisco Routers	\$40.00			
*COP	2700	Database Programming	\$40.00))	<i>g</i> ,				
	,									
	<u>Criminal Justice</u>									
CJE	2643C	Advanced Crime Scene Technology	\$60.00	*CJE	2671	Latent Fingerprint Development	\$75.00			
CJE	2649	Forensic Death Investigation	\$40.00	CJE	2770C	Crime Scene Photography	\$125.00			
CJE	2670	Introduction for Forensic Science	\$10.00	CJL	2610	Courtroom Presentation of Scientific Evidence	\$50.00			
*CJE	1640	Intro to Crime Scene Technology	\$40.00							
*DEII		D. Hurr D. Print		<u>ntal</u>		D . 14 .				
*DEH	1002L	Dental Hygiene Preclinical	\$350.00	DES		Dental Anatomy	\$240.00			
*DEH	1802L	Dental Hygiene II Clinical	\$350.00	DES		Expanded Functions Lab	\$240.00			
DEH	2702L	Community Dental Health Lab	\$240.00	DES		Dental Hygiene Program Insurance	\$26.50			
*DEH	2804L	Dental Hygiene III Clinical	\$350.00	*DES	1100C		\$350.00			
DEH	2806	Dental Hygiene Program Insurance	\$26.50	*DES	1200C	Dental Radiology	\$350.00			
*DEH	2806L	Dental Hygiene IV Clinical	\$350.00							
*DEH	2808L	Dental Hygiene V Clinical	\$350.00							
			Early Childho	od Educat	ion					
CHD	1120	Infant/Toddler Development	\$5.00	EEC	1003	Introduction to School Age Child Care	\$5.00			
CHD	1134	Management of Early Childhood Learning	\$5.00	EEC	1202	Principles of Early Childhood	\$5.00			
CHD	1135	Understanding Young Children	\$5.00	EEC	1603	Positive Guidance Behavior Management	\$5.00			
CHD	1220	Intro to Child Development	\$5.00	EEC	1946	Early Childhood Practicum	\$25.00			
CHD	1332	Creative Experiences for the Young Child	\$15.00	EEC	1947	Early Childhood Practicum II	\$25.00			
CHD	2324	Early Childhood Language Arts/Reading	\$5.00	EEC	2521	Administration of Child Care Centers	\$20.00			
EEC	1000	Foundations in Early Childhood Education	\$5.00	EEX	1012	Special Needs in Early Childhood	\$5.00			
			<u>Educ</u>	<u>ation</u>						
EDE	3315	Math in the Elementary Classroom	\$10.00	MAE	3320C	Teach MS Math w/Practicum	\$65.00			
EDE	4226C	Integrated Social Science, Lang. Arts, Literature	\$100.00	MAE	3321	Teaching Geometry in Middle School w/Practicum	\$69.00			
EDE	4304C	Integrated Math and Science	\$100.00	MAE	3823C	Teaching Algebra in Middle School w/Practicum	\$69.00			
EDE	4940	Final Internship, Elementary Education	\$100.00	MAE	4330C		\$69.00			
EDF	2005	Introduction to the Teaching Profession	\$10.00	MAE	4940	Final Internship, Secondary Education Math	\$100.00			
EDF	2085	Introduction to Diversity for Educators	\$10.00	MAE	4943	Internship: Middle Grades Mathematics Education	\$100.00			
EDG	3410	Classroom Mgmt & Comm	\$5.00	SCE	3320C	Spec Methods Teaching Middle School Science	\$69.00			
EDG	3620	Curriculum and Instruction	\$25.00	SCE	3362C	Methods Teach HS Sci W Pract	\$69.00			
EDG	4004	Special Topics - Education 1	\$10.00	SCE	3420C	Teach Physical Science in Mid School w/Practicum	\$69.00			
EDM	3230	Middle Grades Curriculum and Instruction	\$10.00	SCE	3326C	Special Methods Teaching High School Science	\$69.00			
EME	2040	Intro to Educational Technology	\$5.00	SCE	4940	Final Internship Secondary Education Biology	\$100.00			
LAE	3342C	Middle Grades Practicum I: Composition	\$69.00	SCE	4943	Internship: Middle Grades Science Education	\$100.00			
LAE	3326C	Middle Grades Practicum II: Literature	\$69.00	TSL	4140	ESOL Methods Current & Assess	\$10.00			





	<u>EMS</u>										
EMS	1810	Equivalency Assessment Test	\$20.00	EMS	2671L	Paramedic I Lab	\$255.00				
EMS	2119	EMT Tech. Program Insurance	\$32.50	EMS	2672L	Paramedic II Lab	\$225.00				
EMS	2119L	Fundamentals of EMS Care Lab	\$235.00	EMS	2673L	Paramedic III Lab	\$340.00				
EMS	2671	EMS Tech./Paramedic Program Insurance	\$32.50	EMS	2674L	Paramedic IV Lab	\$240.00				
201				<u>eering</u>							
BCN	1040	Intro to Sustainability in Construction	\$20.00	ETD	1103C	Engineering Graphics I - AutoCAD	\$30.00				
BCN	1230C	Materials & Methods of Construction	\$20.00	ETD	1320	Computer Aided Drafting	\$30.00				
BCN	1272	Blueprint Reading	\$20.00	ETD	1395	AutoCAD for Residential Architecture	\$30.00				
BCN	2710	Construction Procedures	\$20.00	ETD	1530	Drafting & Design	\$20.00				
ВСТ	1720	Construction Scheduling	\$20.00	ETD	2340	Advanced Computer Aided Drafting	\$30.00				
ВСТ	1760	Building Codes	\$20.00	ETD	2350	Advanced Computer Aided Drafting	\$30.00				
BCT	1770	Construction Estimating	\$20.00	GIS	1040	Geographic Information Systems	\$20.00				
BCT	2708	Advanced Construction Project Mgmt	\$20.00	GIS	1045	Geo. Info. Systems Customization	\$20,00				
BCT	2730	Construction Management	\$20.00	SUR	1100C	Surveying	\$20,00				
EGS	1001	Intro to Engineering	\$20.00	SUR	2140C	Advanced Surveying	\$20,00				
ETD	1102	Engineering Graphics I (Manual)	\$20.00	*ETD	2930	Special Topics / Capstone - Engineering	\$20.00				
			Fne	<u>ılish</u>							
CRW	2001	Creative Writing	\$10.00	ENC	1101	Composition I	\$15.00				
CRW	2102	Creative Writing II	\$10.00	ENC	1102	Composition II	\$15.00				
			*				4-)				
<u>Fire Science</u>											
FFP	0010C	Firefighter I Minimum Standards	\$730.00	FFP	1304	Fire Apparatus Operations	\$30.00				
FFP	0020C	Firefighter I Minimum Standards	\$730.00								
			<u>First Year</u>	F							
*SLS	1515	Corneratone Experience		*SLS		Collogo Success Skills	\$ ₹ 00				
	1515	Cornerstone Experience	\$30.00	*SLS		College Success Skills	\$7.00				
*SLS	1301	Career & Educational Exploration	\$18.00	2L2	1350	Employability Preparation	\$20.00				
			<u>Foreign l</u>	<u>Language</u>							
FRE	1120	Elementary French I	\$15.00	GER	1121	German II	\$15.00				
FRE	1121	Elementary French II	\$15.00	SPN	1120	Beginning Spanish I	\$15.00				
GER	1120	German I	\$15.00	SPN	1121	Beginning Spanish II	\$15.00				
<u>Health Information Technology</u>											
*HIM	1000	Intro to Health Info Mgmt	\$100.00	HIM	2283	Advanced Coding and Reimbursement	\$105.00				
HIM	1802	Professional Practice Experience	\$105.00	HIM	2813	Professional Practice Experience II	\$105.00				
*HIM	2222	Basic ICD9 Coding	\$125.00	HIM	2940	Professional Practice Experience III	\$105.00				
*HIM	2253	Basic CPT-4 Coding	\$125.00								
			<u>Humo</u>	anities							
HUM	2211	Ancient World Through Medieval	\$5.00	HUM	2510	Humanities Through the Arts	\$5.00				
HUM	2235	Renaissance Through Age of Reason	\$5.00	HUM	2930	Humanities - Great Human Question	\$5.00				





HUS 1001 Introduction to Human Services \$20.00 Interdisciplinary Interdisciplinary	<u>Human Services</u>										
OCB 100C The Living Ocean \$55.00 OCE 1001C Oceanography I Lab Mathematics											
OCB 100C The Living Ocean \$55.00 OCE 1001C Oceanography I Lab Mathematics											
MAC 1105 College Algebra \$18.00 MAC 2313 Calculus with Analytic Geometry III MAC 1106 Combined College Algebra/Precalculus \$18.00 MAP 2302 Differential Equations MAC 1114 Trigonometry \$18.00 MAT 1033 Intermediate Algebra MAC 1140 Precalculus Algebra \$18.00 MGF 1106 Mathematics for Liberal Arts I MAC 1147 Precalculus Algebra/Trigonometry \$18.00 MGF 1107 Mathematics for Liberal Arts II MAC 2233 Calculus for Business/Social/Life Sciences \$18.00 MTG 3212 College Geometry MAC 2311 Calculus with Analytic Geometry I \$18.00 STA 2023 Introduction to Statistics											
MAC 1105 College Algebra \$18.00 MAC 2313 Calculus with Analytic Geometry III MAC 1106 Combined College Algebra/Precalculus \$18.00 MAP 2302 Differential Equations MAC 1114 Trigonometry \$18.00 MAT 1033 Intermediate Algebra MAC 1140 Precalculus Algebra \$18.00 MGF 1106 Mathematics for Liberal Arts I MAC 1147 Precalculus Algebra/Trigonometry \$18.00 MGF 1107 Mathematics for Liberal Arts II MAC 2233 Calculus for Business/Social/Life Sciences \$18.00 MTG 3212 College Geometry MAC 2311 Calculus with Analytic Geometry I \$18.00 STA 2023 Introduction to Statistics	\$55.00										
MAC 1105 College Algebra \$18.00 MAC 2313 Calculus with Analytic Geometry III MAC 1106 Combined College Algebra/Precalculus \$18.00 MAP 2302 Differential Equations MAC 1114 Trigonometry \$18.00 MAT 1033 Intermediate Algebra MAC 1140 Precalculus Algebra \$18.00 MGF 1106 Mathematics for Liberal Arts I MAC 1147 Precalculus Algebra/Trigonometry \$18.00 MGF 1107 Mathematics for Liberal Arts II MAC 2233 Calculus for Business/Social/Life Sciences \$18.00 MTG 3212 College Geometry MAC 2311 Calculus with Analytic Geometry I \$18.00 STA 2023 Introduction to Statistics	water at										
MAC 1106 Combined College Algebra/Precalculus \$18.00 MAP 2302 Differential Equations MAC 1114 Trigonometry \$18.00 MAT 1033 Intermediate Algebra MAC 1140 Precalculus Algebra \$18.00 MGF 1106 Mathematics for Liberal Arts I MAC 1147 Precalculus Algebra/Trigonometry \$18.00 MGF 1107 Mathematics for Liberal Arts II MAC 2233 Calculus for Business/Social/Life Sciences \$18.00 MTG 3212 College Geometry MAC 2311 Calculus with Analytic Geometry I \$18.00 STA 2023 Introduction to Statistics	\$18.00										
MAC 114 Trigonometry \$18.00 MAT 1033 Intermediate Algebra MAC 1140 Precalculus Algebra \$18.00 MGF 1106 Mathematics for Liberal Arts I MAC 1147 Precalculus Algebra/Trigonometry \$18.00 MGF 1107 Mathematics for Liberal Arts II MAC 2233 Calculus for Business/Social/Life Sciences \$18.00 MTG 3212 College Geometry MAC 2311 Calculus with Analytic Geometry I \$18.00 STA 2023 Introduction to Statistics	\$18.00										
MAC 1140 Precalculus Algebra \$18.00 MGF 1106 Mathematics for Liberal Arts I MAC 1147 Precalculus Algebra/Trigonometry \$18.00 MGF 1107 Mathematics for Liberal Arts II MAC 2233 Calculus for Business/Social/Life Sciences \$18.00 MTG 3212 College Geometry MAC 2311 Calculus with Analytic Geometry I \$18.00 STA 2023 Introduction to Statistics	\$18.00										
MAC 1147 Precalculus Algebra/Trigonometry \$18.00 MGF 1107 Mathematics for Liberal Arts II MAC 2233 Calculus for Business/Social/Life Sciences \$18.00 MTG 3212 College Geometry MAC 2311 Calculus with Analytic Geometry I \$18.00 STA 2023 Introduction to Statistics	\$18.00										
MAC 2233 Calculus for Business/Social/Life Sciences \$18.00 MTG 3212 College Geometry MAC 2311 Calculus with Analytic Geometry I \$18.00 STA 2023 Introduction to Statistics	\$18.00										
MAC 2311 Calculus with Analytic Geometry I \$18.00 STA 2023 Introduction to Statistics	\$18.00										
, , ,	\$18.00										
	φ10.00										
<u>Music</u>											
MVB 1211 Applied Music - Trumpet \$50.00 MVB 2323 Applied Music - Trombone	\$100.00										
MVB 1212 Applied Music - Horn \$50.00 MVB 2324 Applied Music - Baritone Horn	\$100.00										
MVB 1213 Applied Music - Trombone \$50.00 MVB 2325 Applied Music - Tuba	\$100.00										
MVB 1214 Applied Music - Baritone Horn \$50.00 MVK 1211 Applied Music - Piano	\$50.00										
MVB 1215 Applied Music - Tuba \$50.00 MVK 1212 Applied Music - Harpsichord	\$50.00										
MVB 1311 Applied Music - Trumpet \$100.00 MVK 1213 Applied Music - Organ	\$50.00										
MVB 1312 Applied Music - Horn \$100.00 MVK 1311 Applied Music - Piano	\$100.00										
MVB 1313 Applied Music - Trumpet \$100.00 MVK 1312 Applied Music - Harpsichord	\$100.00										
MVB 1314 Applied Music - Baritone Horn \$100.00 MVK 1313 Applied Music - Organ	\$100.00										
MVB 1315 Applied Music - Tuba \$100.00 MVW 1211 Applied Music - Flute	\$50.00										
MVB 2221 Applied Music - Trumpet \$50.00 MVW 1212 Applied Music - Oboe	\$50.00										
MVB 2222 Applied Music - Horn \$50.00 MVW 1213 Applied Music - Clarinet	\$50.00										
MVS 1212 Applied Music - Viola \$50.00 MVW 1214 Applied Music - Bassoon	\$50.00										
MVS 1213 Applied Music - Cello \$50.00 MVW 1215 Applied Music - Saxophone	\$50.00										
MVS 1214 Applied Music - String Bass \$50.00 MVW 1311 Applied Music - Flute	\$100.00										
MVS 1216 Applied Music - Guitar \$50.00 MVW 1312 Applied Music - Oboe	\$100.00										
MVS 1311 Applied Music - Violin \$100.00 MVW 1313 Applied Music - Clarinet	\$100.00										
MVS 1312 Applied Music - Viola \$100.00 MVW 1314 Applied Music - Bassoon	\$100.00										
MVS 1313 Applied Music - Cello \$50.00 MVW 1315 Applied Music - Saxophone	\$100.00										
MVS 1314 Applied Music - String Bass \$100.00 MVW 2221 Applied Music - Flute	\$50.00										
MVS 1316 Applied Music - Guitar \$100.00 MVW 2222 Applied Music - Oboe	\$50.00										
MVS 2221 Applied Music - Violin \$50.00 MVW 2223 Applied Music - Clarinet	\$50.00										
MVS 2222 Applied Music - Viola \$50.00 MVW 2224 Applied Music - Bassoon	\$50.00										
MVS 2223 Applied Music - Cello \$50.00 MVW 2225 Applied Music - Saxophone	\$50.00										
MVS 2224 Applied Music - String Bass \$50.00 MVW 2321 Applied Music - Flute	\$100.00										
MVS 2226 Applied Music - Guitar \$50.00 MVW 2322 Applied Music - Oboe	\$100.00										
MVS 2321 Applied Music - Violin \$100.00 MVW 2323 Applied Music - Clarinet	\$100.00										
MVS 2322 Applied Music - Viola \$100.00 MVW 2324 Applied Music - Bassoon	\$100.00										
MVS 2323 Applied Music - Cello \$100.00 MVW 2325 Applied Music - Saxophone	\$100.00										
MVS 2324 Applied Music - String Bass \$100.00 MVK 2221 Applied Music - Piano	\$50.00										
MVS 2326 Applied Music - Guitar \$100.00 MVK 2222 Applied Music - Harpsichord	\$50.00										





<u>Music con't</u>									
MVV	1311	Applied Music - Voice	\$100.00	MVK	2321	Applied Music - Piano	\$100.00		
MVV	2221	Applied Music - Voice	\$50.00	MVK	2322	Applied Music - Harpsichord	\$100.00		
MVV	2321	Applied Music - Voice	\$100.00	MVK	2323	Applied Music - Organ	\$100.00		
MVB	2223	Applied Music - Trombone	\$50.00	MVP	1211	Applied Music - Percussion	\$50.00		
MVB	2224	Applied Music - Baritone Horn	\$50.00	MVP	1311	Applied Music - Percussion	\$100.00		
MVB	2225	Applied Music - Tuba	\$50.00	MVP	2221	Applied Music - Percussion	\$50.00		
MVB	2321	Applied Music - Trumpet	\$100.00	MVP	2321	Applied Music - Percussion	\$100.00		
MVB	2322	Applied Music - Horn	\$100,00	MVS	1211	Applied Music - Violin	\$50.00		
NILID	1010	Intro to Museina		ursing NIID	****	Dedictuis Nursing Concepts	# =0.00		
NUR *NUD	1010	Intro to Nursing	\$50.00	NUR	2310	Pediatric Nursing Concepts	\$50.00		
*NUR NUR	1010	Intro to Nursing Placement Test	\$470.00	NUR *NUR	2310	Nursing Program Insurance	\$26.50		
NUR	1022	Nursing Program Insurance Fundamentals of Nursing	\$26.50		2310L	Pediatric Nursing Clinical Rediatric Nursing Clinical (Sim Lab)	\$374.00		
*NUR	1022	Fundamentals of Nursing Clinical	\$50.00	*NUR NUR	2310L	Pediatric Nursing Clinical (Sim Lab)	\$45.00		
*NUR	1022L 1022L	Fundamentals of Nursing Clinical (Sim Lab)	\$360.00	*NUR	2424	Maternal Nursing Concepts Maternal Nursing Concepts Clinical	\$50.00		
*NUR	1022L 1023L	Fundamentals of Nursing Practicum Lab	\$45.00	*NUR	2424L 2424L		\$349.00		
*NUR	1023L 1023L	Fundamentals of Nursing Practicum Lab (Sim Lab)	\$210.00 \$45.00	NUR	2523	Mental Health Concepts Lifespan	\$45.00 \$50.00		
NUR	1060	Health Assessment	\$ 4 5.00 \$50.00	NUR	² 5 ² 5 2530	Nursing Major Mental Health Disorders	\$50.00		
*NUR	1060L	Health Assessment	\$210.00	NUR	2530 2810	Professional Issues/Role Development	\$50.00 \$50.00		
*NUR	1060L	Health Assessment (Sim Lab)	\$45.00	*NUR	2941L	Clinical Preceptorship	\$228.00		
NUR	1062	Health Assessment & Skills Practicum	\$50.00	NUR		Advanced Health Assessment	\$100.00		
*NUR	1062L	Health Assessment & Skills Practicum	\$266.00	*NUR	-	Advanced Health Assessment (Sim Lab)	\$45.00		
*NUR	1062L	Health Assessment & Skills Practicum (Sim Lab)	\$45.00	*NUR	3125	Pathophysiology for Nursing Practice	\$100.00		
NUR	1142	Intro to Pharmacology & Math Calculations	\$50.00	*NUR	3145	Pharmacology & Alt Therapeutics	\$100.00		
NUR	1204	Transitional Nursing Concepts	\$50.00	*NUR	3805	Professional Roles and Dimensions in Nursing	\$100.00		
NUR	1204	Nursing Program Insurance	\$26.50	NUR	3826	Legal Ethical Aspects in Nursing	\$30.00		
*NUR	1204L	Transitional Nursing Concepts Clinical Lab	\$416.00	*NUR	3870	Informatics for Health Prof	\$100.00		
*NUR	1204L	Transitional Nursing Concepts Clinical Lab (Sim Lab)	\$45.00	*NUR	3655	Multicultural Nursing	\$30.00		
*NUR	1204	ATI Learning Education System	\$525.00	NUR	3895	Teaching and Learning for the Healthcare Professional	\$30.00		
NUR	1211	Adult Nursing I	\$100.00	NUR		Nursing Research for Nursing Practice	\$30.00		
*NUR	1211L	Adult Nursing I Clinical	\$388.00	NUR	4169	Evidence Based Nursing Practice	\$30.00		
*NUR	1211L	Adult Nursing I Clinical (Sim Lab)	\$45.00	*NUR	4636	Community Health Nursing Theory	\$100.00		
NUR	1511	Intro to Mental Health in Nursing	\$50.00	NUR	4636L	Community Health Nursing Theory	\$100.00		
NUR	1932	Advanced Placement Seminar	\$50.00	*NUR	4827L	Leadership in Nursing	\$100.00		
NUR	2140	Advanced Pharmacology Concepts	\$50.00	NUR	4827L	Leadership Nurs Practicum	\$100.00		
NUR	2260	Advanced Adult Nursing II	\$50.00	*NUR	4295	Critical Care Nursing	\$30.00		
*NUR	2260L	Advanced Adult Nursing II Clinical	\$348.00	*NUR	4847	Clinical Decision Making	\$100.00		
*NUR	2260L	Advanced Adult Nursing II Clinical (Sim Lab)	\$45.00	*NUR	4847	Clinical Decision Making (Sim Lab)	\$45.00		
<u>Nutrition</u>									

<u>Paralegal</u>

\$5.00



HSC

1421 Health Safety Nutrition Child



<u>Physical Science</u>										
AST	2003L	Astronomy I Lab	\$55.00	CHM	2211L	Organic Chemistry II Lab	\$55.00			
AST	2004L	Astronomy II Lab	\$55.00	ISC	1001C	Foundation of Interdisciplinary Science I	\$55.00			
CHM	2025L	Intro to College Chemistry I Lab	\$55.00	ISC	1002C	Foundation of Interdisciplinary Science II	\$55.00			
CHM	2032L	General Chemistry for Health Sciences Lab	\$55.00	PHY	2048L	General Physics I Lab	\$55.00			
CHM	2045L	General Chemistry I Lab	\$55.00	PHY	2049L	General Physics II Lab	\$55.00			
CHM	2046L	General Chemistry II Lab	\$55.00	PHY	2053L	College Physics I Lab	\$55.00			
CHM	2210L	Organic Chemistry I Lab	\$55.00	PHY	2054L	College Physics II Lab	\$55.00			
<u>Respiratory Care</u>										
RET	1024	Respiratory Care Program Insurance	\$26.50	RET	2254C	Respiratory Care Therapeutics	\$150.00			
RET	1275C	Clinical Care Techniques	\$150.00	RET	2264C	Respiratory Care II	\$215.00			
*RET	1275C	Clinical Care Techniques (Sim Lab)	\$45.00	*RET	2714	NeoNatal Pediatrics (Sim Lab)	\$45.00			
RET	1832L	Clinical Practicum I	\$215.00	*RET	2874L	Clinical Practicum II	\$364.00			
*RET	1832L	Clinical Practicum I (Sim Lab)	\$45.00	RET	2874L	Respiratory Care Program Insurance	\$26.50			
RET	2234C	Respiratory Care I	\$150.00	*RET	2875L	Clinical Practicum III	\$375.00			
*RET	2234C	Respiratory Care I (Sim Lab)	\$45.00	RET	2876L	Clinical Practicum IV	\$215.00			
<u>Radiologic Technology</u>										
RTE	1503L	Radiographic Positioning I Lab	\$200.00	RTE	1824	Radiologic Tech. Program Insurance	\$26.50			
RTE	1503L	Radiologic Tech. Program Insurance	\$26.50	RTE	1824	Radiology Practicum III	\$200.00			
RTE	1804	Radiology Practicum I	\$200.00	*RTE	2834	Radiology Practicum IV	\$219.00			
RTE	1814	Radiology Practicum II	\$200.00	RTE	2844	Radiology Practicum V	\$200.00			
<u>Speech</u>										
SPC	1017	Fundamentals of Speech Communications	\$12.00	SPC	2023	Introduction to Public Speaking	\$12.00			
	<u>World History</u>									
WOH	1012	World Civilization I	\$5.00	WOH	1030	World Civilization III	\$5.00			
WOH	1023	World Civilization II	\$5.00							

New or Revised Fee denoted with an asterisk







Investment Policy





6Hx6:1.06

TITLE: THE EDISON STATE COLLEGE INVESTMENT POLICY

AUTHORITY: Florida Statute 218.415, State Board of Education Rule 6A-14.0765 POLICY:

POLICY:

- 1. Scope and General Guidelines
- A. This Investment Policy applies to the surplus funds, in excess of those required to meet current expenses.
- B. Management of the Fund shall be in accordance with Florida Statute 218.415, State Board of Education rule 6A-14.0765, and Edison State College policy.
- C. Subject to the limitations provided above and throughout the Investment Policy, the Investment Manager shall have managerial discretion in terms of asset mix, security selection and timing of transactions.
- 2. Investment Objectives

The Fund's primary objective is to place the highest priority on the safety of principal and liquidity of funds to meet cash flow demands. A secondary objective is to maximize investment income while providing minimal risk of market volatility. As a tertiary objective, the portfolio seeks to outperform its benchmark on a total return basis.

3. Performance Measurement

In order to assist in the evaluation of the portfolios' performance, the College will use performance benchmarks for short-term and long-term portfolios. The use of benchmarks will allow the College to measure its returns against other investors in the same markets.

The short-term investment portfolio shall be evaluated in comparison with the weighted average return (net book value rate of return) of the Standard & Poor's Local Government Investment Pool All 30 Day rate (LGIP30D). The Standard & Poor's LGIP30D represents Government Investment Pools that maintain a stable net asset value of \$1 per share with an average maturity of 30 days and is rated in Standard & Poor's two highest money market fund rating categories: "AAAm" and "AAm."





6Hx6:1.06 Pg. 2 of 6

TITLE: THE EDISON STATE COLLEGE INVESTMENT POLICY

POLICY:

The long-term investment portfolio shall be designed with the annual objective of achieving a comparable return to the Merrill Lynch 1-3 Year Treasury Index. The Merrill Lynch 1-3 Year Treasury Index represents all U.S. Treasury securities maturing over one year, but less than three years. This maturity range is an appropriate benchmark based on the objectives of the College.

4. Prudence and Ethical Standards

Investments shall be made in accordance with the "Prudent Person Rule," which states that: "Investments shall be made with judgment and care, under circumstances then prevailing, which persons of prudence, discretion and intelligence would exercise in the management of their own affairs, not for speculation, but for investment, considering the probable safety of their capital as well as the probable income to be derived from the investment."

Any person or firm hired or retained to invest, monitor, or advise concerning these assets shall be held to the higher standard of "Prudent Expert". The standard shall be that in investing and reinvesting moneys and in acquiring, retaining, managing, and disposing of investments of these funds, the contractor shall exercise: the judgment, care, skill, prudence, and diligence under the circumstances then prevailing, which persons of prudence, discretion, and intelligence, acting in a like capacity and familiar with such matters would use in the conduct of an enterprise of like character and with like aims by diversifying the investments of the funds, so as to minimize the risk, considering the probable income as well as the probable safety of their capital.

5. Authorized Investments

In accordance with Section 218.415 (16), investments shall be limited to fixed income securities selected from the following types:

A. The Local Government Surplus Funds Trust Fund or any intergovernmental investment pool

B. Securities and Exchange Commission registered money market funds with the highest credit quality rating from a nationally recognized rating agency.

authorized pursuant to the Florida Interlocal Cooperation Act as provided in Sec. 163.01, FS.





6Hx6:1.06 Pg. 2 of 6

TITLE: THE EDISON STATE COLLEGE INVESTMENT POLICY

- C. Interest-bearing time deposits or savings accounts in qualified public depositories as defined in Sec. 280.02, FS.
- D. Direct obligations of the United States Treasury.
- E. Federal agencies and instrumentalities.
- F. Securities of, or other interest in, any open-ended management type instrument company or investment trust registered under the Investment Company Act of 1040, 15USC ss 80a-1, provided that the portfolio of such instrument company or investment trust is limited to obligations of the United States Government or any such agency or instrumentality thereof.
- G. Other investments authorized by law or by ordinance for a county or a municipality.
- H. Other investments authorized by law or by resolution for a school district or special district.

It should be recognized that certain securities may meet the above definition of an authorized investment but their risk characteristics, as created by their structure, may be such that a prudent person would deem them inappropriate for the Fund. Securities of this type, which are prohibited include:

- A. Reverse repurchase agreements
- B. Floating rate securities whose coupon floats inversely to an index or whose coupon is determined based upon more than one index
- C. Tranches of Collateralized Mortgage Obligations (CMO) which receive only the interest or principal from the underlying mortgage securities; commonly referred to as "IO's" and "PO's"
- D. Derivatives and other securities whose future coupon may be suspended because of the movement of interest rates or an index. The only exceptions allowed are (1) "plain vanilla" floating rate notes which would have their coupon rate of interest directly linked to a published interest rate index such as LIBOR or U.S. Treasury Bills and (2) other authorized investments specifically listed above which, by the most strict interpretation, may be considered a derivative (e.g. AAA-rated Asset-Backed and Mortgage-Backed Securities).





6Hx6:1.06 Pg. 3 of 6

TITLE: THE EDISON STATE COLLEGE INVESTMENT POLICY

E. Any financial institution or company domiciled in the United States, or foreign subsidiary of a company domiciled in the United States, which directly or through a United States or foreign subsidiary makes any loan, extends credit of any kind or character, advances funds in any manner, or purchases or trades any goods or services with Cuba, the government of Cuba, or any company doing business in Cuba in violation of federal law.

F. Any financial institution or company domiciled outside of the United States if the President of the United States has applied sanctions against the foreign country in which the institution or company is domiciled pursuant to Sec. 4 of the Cuban Democracy Act of 1992.

6. Maturity and Liquidity Requirements

The Fund shall be constructed in such a manner as to provide sufficient liquidity to pay obligations as they come due. To the extent possible, investment maturities will be matched with known cash needs and anticipated cash-flow requirements.

7. Portfolio Composition

Recognizing that market volatility is a function of duration, the Investment Manager shall maintain the Fund as a short-term duration portfolio. Additionally, it is recognized that proper diversification is considered a prudent investment approach. Diversification guidelines with maximum investment limits are defined in the Edison State College Investment Operating Procedure.

8. Risk and Diversification

Investments held shall be diversified to the extent practicable to control the risk of loss resulting from over concentration of assets in a specific duration, issuer, instrument, dealer or bank through which financial instruments are bought and sold. Diversification strategies shall be reviewed and revised quarterly by the Investment Committee.

Authorized Investment Institutions and Dealers

The Investment Manager will maintain an approved list of investment institutions and dealers for the purchase and sale of securities. The Investment Manager is responsible for establishing and maintaining the approved list and will make it available to the Investment Committee quarterly.





6Hx6:1.06 Pg. 4 of 6

TITLE: THE EDISON STATE COLLEGE INVESTMENT POLICY

10. Third-Party Custodial Agreements

All securities purchased by Edison State College or by its approved Investment Manager under this Policy shall be properly designated as an asset of the College and held in safe keeping by a third party custodial bank or other third party custodial institution. If a bank or trust company serves in the capacity of Investment Manager, said bank or trust company could also perform required custodial and reporting services. No withdrawal of securities, in whole or in part, shall be made from safekeeping except by those designated within the Investment Management and Custodial Agreement between the Custodian and the College.

Security transactions between a broker/dealer and the custodian involving the purchase or sale of securities by transfer of money or securities must be made on a "delivery vs. payment" basis, if applicable, to ensure that the custodian will have the security or money, as appropriate, in hand at the conclusion of the transaction. Securities held as collateral shall be held free and clear of any liens.

11. Master Repurchase Agreement

All approved institutions and dealers transacting repurchase agreements are to execute and perform as stated in the master repurchase agreement and all transactions are to adhere to the requirements of the master repurchase agreement.

12. Bid Requirement

The Investment Manager shall execute purchases and sales in a competitive bid environment wherein at least three (3) offers or bids are obtained for each security. Exceptions to this approach may be made when (1) prices for purchases/sales are compared to systems providing current market prices and deemed reasonable, (2) when the security to be purchased is unique to one institution and has the approval of the Investment Committee or (3) the security has recently been issued and is trading at the same price by all financial institutions.





6Hx6:1.06 Pg. 5 of 6

TITLE: THE EDISON STATE COLLEGE INVESTMENT POLICY

13. Internal Controls

The Vice President of Administrative Services will establish a system of internal controls as described in College Operating Procedure 04-0706. The internal controls will be reviewed by the Investment Committee and Independent Auditors as part of any financial audit periodically required. The controls will be designed to prevent losses of public funds arising from fraud, employee error, and misrepresentation by third parties, unanticipated changes in financial markets, or imprudent actions by employees and officers of the College.

14. Continuing Education

The Vice President of Administrative Services or the Director of Accounting Services will annually complete eight hours of continuing education in subjects or courses related to investment practices and products.

15. Reporting

Unless otherwise indicated, the following are the responsibilities expected of the Investment Manager:

A. Monthly reporting of holdings and transactions occurring in the Fund to the Edison State College Investment Committee. This report is to include at least (1) all assets held by the Fund by class/type, book value, approximate market value, income earned, accrued income and (2) all transactions occurring in the Fund during the month.

B. Quarterly reporting of the Fund's performance. The Investment Manager will report the Fund's total rate of return, which reflects the true earnings of the Fund and incorporates cash flows, changes in market value and income earned to the Edison State College Investment Committee.

C. Calculation of the Fund's total rate of return will comply with the performance measurement standards as defined by the Association of Investment Management and Research (AIMR).

Effective Date: 2/26/08; Edit 02/18/09; Edit 11/24/09; Edit 05/11/12







Wage & Salary Schedule





Wage and Salary Schedule

2013-2014



Edison State College is an Equal Access, Equal Opportunity institution. All programs, activities, employment and facilities of Edison State College are available to all on a non-discriminatory basis, without regard to race, sex, age, color, religion, national origin, ethnicity, disability, sexual orientation, marital status, genetic information or veteran's status. The College is an equal access/equal opportunity institution. Questions pertaining to educational equity, equal access, or equal opportunity should be addressed to the College Equity Officer.

Edison State College Ronald Dente, Jr., Equity Officer Office of Human Resources 8099 College Parkway Fort Myers, FL 33919 (239) 489-9293





Table of Contents

- 67 President's Compensation Methodology
- 68 Employee Skills and Compensation Philosophy
- 71 Wage & Salary Schedule Introduction
- 72 Executive/Administrator Salary Schedule
 - 72 Executives
 - 72 College Administrators
- 74 Professional and Career Service Staff
- 81 Edison Collegiate High School
- 84 OPS Temporary Positions
- 85 Full-Time Instructional Faculty
- 88 Part-Time Instructional Faculty
- 90 Non-Credit Instruction
- 91 Benefits Schedule





Presidential Compensation Methodology

It is the goal of the Board of Trustees to attract, motivate and retain a highly qualified individual to serve Edison State College as its President whose knowledge, experience and contributions advance the mission of the College.

It is therefore the intent of the Board of Trustee's to compensate the President in a manner that is fair, reasonable, competitive, and fiscally prudent.

In order to provide competitive and fair compensation, it is the intent of the Board of Trustees to attain parity with the national average salary of comparable institutions as identified in the Administrative Salary Survey conducted by the College and University Professional Association for Human Resources (CUPA).

To implement this policy a salary mid-point range will be set at the average median salary for college presidents of peer institutions as identified in the CUPA survey. Peer institutions are defined as institutions that are comparable in size of enrollment, operating budget and academic programs. The high and low end of the salary range is established at 20% of the salary mid-point. Pursuant to Florida Statute 1012.885 no more than \$200,000 in remuneration will be provided from state appropriated funds (excluding retirement and health benefits).

The Board will consider the following factors in determining presidential salary: performance, years of experience, advancement of institutional goals, leadership in the Florida College System and/or national settings, and market competition for Florida College Presidents. The Board has the discretion to deviate from the established salary range if, in their collective judgment, circumstances warrant such deviation. However, any deviations from the approved range must be documented in the board minutes.

The President is entitled to standard benefits offered to all employees. Standard benefits include, health insurance, life insurance, long-term disability, retirement and the 403 (b) matching program. In addition, other compensation in the form of benefits or allowances may be provided to the President as deemed appropriate by the Board of Trustees. These benefits or allowances will be compensated at flat amounts and will not be calculated as a percentage of salary.

Each year the Board will evaluate the President's performance. In addition the Board will annually review and approve the President's total compensation package to include salary, allowances and benefits in conjunction with the corresponding amount of each item.

Adopted by District Board of Trustees 5/22/12





Employee Skills and Compensation Philosophy

Executive Employees

This philosophy enables the Board of Trustees to attract, motivate, and retain highly skilled executive officers who are capable of providing long term successful, effective, and sustainable growth and development for Edison State College. It is the desire of the Board to compensate its executive officers in a manner that reflects their performance and their dedication to the College. The following guiding principles should apply to the College and its direct support organizations.

Compensation should be based on the level of job responsibility, individual performance, years of experience, and overall college performance.

Compensation should reflect the value of the job in the marketplace. To attract and retain a highly skilled team of executive officers, the College must remain competitive with the compensation of other top quality highly successful colleges and universities who compete for their talent.

Edison State College is accredited by the Southern Association of Colleges and Schools as a level II baccalaureate degree granting institution. Therefore executive compensation shall be competitive with other four-year colleges and universities.

The College strives to provide *top tier* compensation based upon the expectation of *top tier* individual performance and overall College performance.

The College also competes with many larger colleges and universities for top executive talent. Therefore, Edison must consider compensation packages that discourage executives from pursuing more lucrative opportunities at other institutions.

Compensation should continuously insure that successful, high achieving, and dedicated executives remain highly motivated, committed to Edison State College for the long term.

The executive staff shall have well defined performance goals that are accompanied by performance evaluations designed to cultivate success, maximize performance, and instill empowerment.





Faculty

The Edison State College Board of Trustees recognizes that attracting competent faculty is essential to maintaining a strong academic institution. In higher education today, faculty must fulfill several roles including teacher, advisor, researcher, and community representative.

Faculty members must have the academic credentials needed to successfully perform in the classroom as well as the motivation and desire to help students achieve their goals. Faculty members must possess two important attributes—the knowledge of scholarship in their chosen field and the ability to communicate knowledge in a manner that best suits students' learning styles. In addition, faculty should be willing to represent Edison State College in service activities that promote the College's mission in the community.

The Edison State College District Board of Trustees recognizes its role in attracting and supporting faculty. As such, to attract and retain a highly energized and qualified faculty, the College shall provide attractive and competitive compensation packages, professional development opportunities, and excellent learning environments. This commitment should result in retaining the best faculty, compensated within the *top tier* of their peer group, and who are excited about providing excellent educational experiences for Edison's students.

Staff

The quality of education and service that Edison State College provides is a direct result of the skills, abilities, and performance of its employees. As such, the College places great value in its staff and desires to attract, retain, and motivate a qualified, creative, dedicated, and diverse workforce. The compensation philosophy is based on the following guiding principles.

The College seeks to recruit employees who have exceptional skills in their specific field, value continual learning, and demonstrate an ongoing commitment to improvement.

Total compensation will recognize the importance of each position at the College. Related policies and procedures will employ equity and sustainability standards when recognizing the relative value of each function and rewarding individual performance.

Edison's compensation packages will be externally competitive and internally equitable. Edison will design and administer plans and programs in a financially sustainable manner to ensure the College's mission of providing quality education.





For all skills and compensation philosophies it should be noted that in addition to salary, Edison's total compensation approach recognizes the intrinsic value of benefits afforded to its employees. The College strives to include benefits such as health and wellness benefits, retirement programs, an excellent work environment, and the tuition reimbursement and matriculation programs. Edison State College complies with all applicable laws including equal employment opportunity laws, benefits regulations, and the Fair Labor Standards Act.

Adopted by District Board of Trustees 4/22/08





Wage and Salary Schedule Introduction

Edison State College is committed to the concept of equal access/equal opportunity in hiring individuals upon the basis of their qualifications, suitability, and abilities. The College will not discriminate on the basis of race, sex, color, age, religion, national origin, ethnicity, disability, sexual orientation, marital status, genetic information, or veteran's status in its employment practices or in the granting of salaries to employees.

The Wage and Salary Schedule is established pursuant to Florida Statute 1001.65 - Community college presidents; powers and duties, paragraph (3) "Establish and implement policies and procedures to recruit, appoint, transfer, promote, compensate, evaluate, reward, demote, discipline, and remove personnel, within law and rules of the State Board of Education and in accordance with rules or policies approved by the Florida College System institution board of trustees." and pursuant to Edison State College Board of Trustees Policy Manual, policy number 6Hx6:5.02(3), which states:

"To pay compensation and benefits, which are nondiscriminatory and competitive with rates and benefits being paid for similar jobs by other employers in the labor market. However, all policy decisions regarding compensation and benefits must take into consideration the College's overall economic condition and competitive position. The College will pay employees on a regular basis and in a manner so that the amount, method, and timing of such payments comply with any applicable laws or regulations."

The Schedule recognizes the Edison College Faculty Federation Union (ECFFU) "...as the exclusive bargaining agent for all full-time personnel on the faculty salary schedule to include (1) teaching faculty, (2) counselors, and (3) Learning Resources faculty..." (Article 1, ECFFU Agreement). Salaries for full-time faculty, therefore, are treated in this Schedule by reference to the Agreement between the District Board of Trustees and the ECCFFU. Appendix B of the Agreement, as last amended by the District Board of Trustees for fiscal year 2011-12, is attached.

It is the responsibility of the Board of Trustees to approve the compensation package and to authorize the Chairman of the Board of Trustees to execute a contract with the President of Edison State College. Maximum salaries for positions may be adjusted by the Consumer Price Index annually.

Board approval of the operating budget including the following wage and salary schedule constitutes authority for the President of the College, or his designated representative, to execute all other contracts and appointments. The President of the College is authorized to establish compensation and make adjustments in the staffing, as he deems necessary for carrying out the mission of the College.

Note: Initial employment salaries for non-faculty positions may exceed the entry-level minimum salary as authorized by the President, or designee, of the College.





Executive/Administrator Salary Schedule

Executives

Job Code	<u>Title</u>	<u>Minimum</u> <u>Salary</u>
1000	President*	
1120	Chief of Staff	\$112,472.00
1133	Campus President	\$112,472.00
1127	Provost and Vice President, Academic Affairs	\$112,472.00
	Allans	
1141	Vice President, Administrative Services	\$112,472.00
1122	Vice President, Research, Technology &	\$112,472.00
	Accountability	
	Vice President, Student Affairs &	
1121	Enrollment Management	\$112,472.00
3115	General Counsel	\$112,472.00

 $^{{}^*\}mathit{The District Board of Trustees shall determine the compensation of the President.}$

College Administrators

Job Code	<u>Title</u>	<u>Minimum</u> <u>Salary</u>	<u>Maximum</u> <u>Salary</u>
2137	Assistant Vice President, Academic Affairs	\$90,000.00	\$145,800.00
2134	Assistant Vice President, Enrollment & Student	\$90,000.00	\$145,800.00
2133	Assistant Vice President, Student Affairs	\$90,000.00	\$145,800.00
2108	Dean, College & Career Readiness	\$85,000.00	\$139,944.00
2124	Dean, Edison Online	\$85,000.00	\$139,944.00
3104	Dean, Institutional Research, Effectiveness & Planning	\$85,000.00	\$139,944.00
2107	Dean, Learning Resources	\$85,000.00	\$139,944.00





Job Code	<u>Title</u>	<u>Minimum</u> <u>Salary</u>	<u>Maximum</u> <u>Salary</u>
2100	Dean, School of Business and Technology	\$85,000.00	\$139,944.00
2127	Dean, School of Education & Charter Schools	\$85,000.00	\$139,944.00
2100	Dean, School of Liberal Arts	\$85,000.00	\$139,944.00
2100	Dean, School of Pure and Applied Sciences	\$85,000.00	\$139,944.00
2106	Dean, School of Health Professions	\$85,000.00	\$139,944.00
3217	Director, Budget & Financial Services	\$85,000.00	\$139,944.00
2315	Director, Hendry/Glades Center	\$85,000.00	\$139,944.00
3306	Director, Human Resources	\$85,000.00	\$139,944.00
3192	Director, IT & Enterprise Applications	\$85,000.00	\$139,944.00
3300	Executive Director, Edison State College	\$85,000.00	\$139,944.00
3190	Director, Facilities Planning &	\$80,000.00	\$131,712.00
2123	Campus Dean, Student Affairs	\$75,000.00	\$123,480.00
2136	Special Assistant to the Vice President, Student Affairs	\$75,000.00	\$123,480.00
3193	Director, Admissions	\$70,000.00	\$115,248.00
3033	Director, Communications & Public Information Officer	\$70,000.00	\$115,248.00
3210	Registrar	\$70,000.00	\$115,248.00
2112	Associate Deans - Instructional	\$65,000.00	\$107,016.00
	Business & Technology		
	Nursing Programs		
	Cardiopulmonary and Emergency Care		
2129	Associate Dean, Student Affairs	\$60,000.00	\$98,784.00
2135	Director, Academic Advising	\$60,000.00	\$98,784.00
3088	Director, Auxiliary Services	\$60,000.00	\$98,784.00
2202	Director, Dual Enrollment	\$60,000.00	\$98,784.00
3096	Director, Effectiveness	\$60,000.00	\$98,784.00
3080	Director, Facilities Maintenance &	\$60,000.00	\$98,784.00
3212	Director, Governmental Relations	\$60,000.00	\$98,784.00
3203	Director, Institutional Research	\$60,000.00	\$98,784.00
3222	Director, Student Financial Aid	\$60,000.00	\$98,784.00
2250	Associate Dean, Continuing Education	\$57,000.00	\$93,845.00
3201	Director, Procurement Services	\$55,000.00	\$90,552.00
3227	Director, Public Safety	\$55,000.00	\$90,552.00





Professional and Career Service Staff

Professional and career service staff positions at Edison State College are assigned a pay grade with corresponding salary ranges as outlined below.* Employees in part-time regular positions are limited to working no more than 25 hours per week and do not receive benefits except those required by statute or regulation.

Pay Grade	<u>Minimum</u>	Midpoint	<u>Maximum</u>
30	\$60,000.00	\$78,000.00	\$98,784.00
29	\$55,879.41	\$72,643.24	\$91,999.87
28	\$52,716.42	\$68,531.35	\$86,792.31
27	\$50,206.12	\$65,267.95	\$82,659.34
26	\$47,815.35	\$62,159.96	\$78,723.19
25	\$45,538.43	\$59,199.96	\$74,974.46
24	\$43,369.93	\$56,380.91	\$71,404.26
23	\$41,304.70	\$53,696.11	\$68,004.05
22	\$39,337.81	\$51,139.15	\$64,765.76
21	\$37,464.58	\$48,703.95	\$61,681.68
20	\$35,680.55	\$46,384.72	\$58,744.46
19	\$33,981.48	\$44,175.92	\$55,947.10
18	\$32,363.31	\$42,072.31	\$53,282.96
17	\$30,822.20	\$40,068.86	\$50,745.67
16	\$29,354.48	\$38,160.77	\$48,329.21
15	\$27,956.64	\$36,343.64	\$46,027.82
14	\$25,800.00	\$33,540.00	\$42,477.12
13	\$24,150.00	\$31,395.00	\$39,760.56
12	\$22,000.00	\$28,600.00	\$36,220.80

The following pages contain a listing of all staff positions, by title, with pay grade and related classification information. Key as follows:

- <u>Job code</u> = unique position identification code
- <u>FLSA</u> = The Fair Labor Standards Act (FLSA) provides guidelines for exemption status. Positions listed as E are salaried positions exempt from the overtime provisions of the FLSA. Those designated as NE are not exempt from the overtime provisions, will be paid on an hourly basis and all applicable overtime provisions apply.
- Pay Grade = grade level for the position.
- Minimum/Maximum = salary range for the position.

^{*} Salaries listed for professional and career service staff are based on a 243 duty day calendar unless otherwise noted. Exempt employee salaries are calculated at 1,944 hours per year (243 duty days x 8 hours/day), yet the expectation for exempt employees is that work may be required beyond the 243 duty day calendar and 8 hour day. Non-exempt employee salaries are 1,822.5 hours per year (243 duty days x 7.5 hours/day). Non-exempt employees will be paid for all hours worked and receive overtime pay for hours worked over 40 in a work week (Sunday – Saturday). Overtime for non-exempt employees requires supervisory approval.





<u>Job Title</u>	<u>Job</u> <u>Code</u>	<u>FLSA</u>	<u>Pay</u> <u>Grade</u>	Minimum	Maximum
Academic Advisor	3492	Е	16	\$29,354.48	\$48,329.21
Academic Services Specialist	3305	E	19	\$33,981.48	\$55,947.10
Academic Support Preceptor	4342	NE	13	\$24,150.00	\$39,760.56
Accounting Manager	3410	E	25	\$45,538.43	\$74,974.46
Accounting Specialist	4480	NE	15	\$27,956.64	\$46,027.82
Accounts Payable/Receivable Clerk	4595	NE	14	\$25,800.00	\$42,477.12
Accounts Payable Supervisor	3502	Е	21	\$37,464.58	\$61,681.68
Accounts Receivable Analyst	3501	Е	19	\$33,981.48	\$55,947.10
Adaptive Services Specialist	3412	Е	16	\$29,354.48	\$48,329.21
Administrative Assistant	3465	Е	16	\$29,354.48	\$48,329.21
Administrative Specialist	4405	NE	15	\$27,956.64	\$46,027.82
Admissions Processing Specialist	4121	NE	14	\$25,800.00	\$42,477.12
Applications Support Specialist	3545	Е	25	\$45,538.43	\$74,974.46
Assistant Course Designer	4385	NE	14	\$25,800.00	\$42,477.12
Assistant Director, Admissions	3020	Е	21	\$37,464.58	\$61,681.68
Assistant Director, Hendry/Glades Center	3027	Е	27	\$50,206.12	\$82,659.34
Assistant Director, Human Resources	3136	Е	30	\$60,000.00	\$98,784.00
Assistant Director, Student Financial Aid	3436	Е	24	\$43,369.93	\$71,404.26
Assistant Director, Student Life	3077	Е	23	\$41,304.70	\$68,004.05
Associate Director, BSN Program	3103	Е	30	\$60,000.00	\$98,784.00
Associate Registrar, Academic & Customer Services	3347	Е	21	\$37,464.58	\$61,681.68
Associate Registrar, Operations, Systems & Technology	3357	Е	21	\$37,464.58	\$61,681.68
Auxiliary Services Specialist	4483	Е	17	\$30,822.20	\$50,745.67
Budget Analyst	3331	Е	19	\$33,981.48	\$55,947.10
Bursar	3499	Е	25	\$45,538.43	\$74,974.46
Business Manager, Facilities	3489	Е	17	\$30,822.20	\$50,745.67
Campus Administrative Support Associate	4109	NE	15	\$27,956.64	\$46,027.82
Campus Coordinator, Admissions & Enrollment	3392	Е	20	\$35,680.55	\$58,744.46
Campus Coordinator, Student Life	3030	Е	20	\$35,680.55	\$58,744.46
Campus Coordinator, Student Services	3418	Е	20	\$35,680.55	\$58,744.46
Campus Director, Administrative Services	3209	Е	26	\$47,815.35	\$78,723.19
Campus Director, Learning Resources	3232	Е	26	\$47,815.35	\$78,723.19





<u>Job Title</u>	<u>Job</u> <u>Code</u>	<u>FLSA</u>	<u>Pay</u> <u>Grade</u>	Minimum	<u>Maximum</u>
Campus Student Information Technician	4353	NE	14	\$25,800.00	\$42,477.12
Career Specialist	3349	Е	15	\$27,956.64	\$46,027.82
Cashier	4585	NE	13	\$24,150.00	\$39,760.56
Center Coordinator, Academic Success Center & Assessment	3029	Е	20	\$35,680.55	\$58,744.46
Center Coordinator, Student Life	3028	Е	20	\$35,680.55	\$58,744.46
Clinical Coordinator, EMS Program	3401	Е	24	\$43,369.93	\$71,404.26
Clinical Coordinator, HIM	3274	Е	24	\$43,369.93	\$71,404.26
Clinical Coordinator, Nursing	2345	Е	24	\$43,369.93	\$71,404.26
Clinical Coordinator, Radiologic Technology Program	2350	Е	24	\$43,369.93	\$71,404.26
Clinical Coordinator, Respiratory Care Program and Cardioasculary Technology (CVT)	3404	Е	24	\$43,369.93	\$71,404.26
Clinical Supervisor, Nursing Lab	3276	Е	24	\$43,369.93	\$71,404.26
Coastal Training Specialist, Rookery Bay	3474	Е	21	\$37,464.58	\$61,681.68
Construction Manager/Building Official	3112	Е	28	\$52,716.42	\$86,792.31
Continuing Education Specialist	3099	Е	17	\$30,822.20	\$50,745.67
Coordinator, Academic Services	3317	Е	20	\$35,680.55	\$58,744.46
Coordinator, Academic Success Center	3417	Е	22	\$39,337.81	\$64,765.76
Coordinator, Academic Technology	3023	Е	23	\$41,304.70	\$68,004.05
Coordinator, Accounting	3311	Е	23	\$41,304.70	\$68,004.05
Coordinator, Accreditation & Articulation	3025	Е	19	\$33,981.48	\$55,947.10
Coordinator, Adaptive Services	4610	Е	17	\$30,822.20	\$50,745.67
Coordinator, Administrative Technology	3107	Е	23	\$41,304.70	\$68,004.05
Coordinator, Alumni Relations	3213	Е	21	\$37,464.58	\$61,681.68
Coordinator, Application Administration & Development	3108	Е	23	\$41,304.70	\$68,004.05
Coordinator, Articulation and Corporate Affairs	3202	Е	23	\$41,304.70	\$68,004.05
Coordinator, Assessment & Student Success	3242	Е	23	\$41,304.70	\$68,004.05
Coordinator, Benefits & Training	3085	Е	23	\$41,304.70	\$68,004.05
Coordinator, Biological Monitoring Services, Rookery Bay	3470	Е	20	\$35,680.55	\$58,744.46
Coordinator, Campus Technology	3590	Е	19	\$33,981.48	\$55,947.10
Coordinator, Career Services	3316	Е	22	\$39,337.81	\$64,765.76
Coordinator, Contracts & Compensation	3086	Е	23	\$41,304.70	\$68,004.05
Coordinator, Curriculum & Catalog Systems	3098	Е	24	\$43,369.93	\$71,404.26
Coordinator, Donor Relations	3328	Е	24	\$43,369.93	\$71,404.26





<u>Job Title</u>	<u>Job</u> Code	FLSA	<u>Pay</u> <u>Grade</u>	Minimum	Maximum
Coordinator, Edison Online Training & Support	3074	Е	22	\$39,337.81	\$64,765.76
Coordinator, Employee Relations	3301	Е	22	\$39,337.81	\$64,765.76
Coordinator, Grants, Projects and Fixed Assets	3307	Е	23	\$41,304.70	\$68,004.05
Coordinator, Legal & Risk Management	3428	Е	22	\$39,337.81	\$64,765.76
Compliance	3720	L	22	\$57,557.01	\$04,703.70
Coordinator, Library Circulation Services	3084	Е	19	\$33,981.48	\$55,947.10
Coordinator, New Student Programs	3092	Е	19	\$33,981.48	\$55,947.10
Coordinator, Nursing	2320	E	25	\$45,538.43	\$74,974.46
Coordinator, Peer Tutorial Services	3394	Е	20	\$35,680.55	\$58,744.46
Coordinator, Plant Operations	3400	Е	21	\$37,464.58	\$61,681.68
Coordinator, Professional Development &	2024	Г	10	Ф22 001 40	Φ55 047 10
Community Outreach	3024	Е	19	\$33,981.48	\$55,947.10
Coordinator, Residence Life Operations	3411	Е	19	\$33,981.48	\$55,947.10
Coordinator, Residential Engagement	3413	Е	19	\$33,981.48	\$55,947.10
Coordinator, Retention & Student Success	3249	Е	23	\$41,304.70	\$68,004.05
Coordinator, Staffing Services	3022	Е	23	\$41,304.70	\$68,004.05
Coordinator, Student Information Systems	3363	Е	29	\$55,879.41	\$91,999.87
Coordinator, Student Leadership and Civic	3393	Е	21	\$37,464.58	\$61,681.68
Engagement Coordinator, Student Services	3418	Е	20	\$35,680.55	\$58,744.46
Coordinator, Technology Center	3109	E	23	\$41,304.70	\$68,004.05
Course Designer, Edison Online	3549	E	20	\$35,680.55	\$58,744.46
Database Administrator, Lead	3510	E	29	\$55,879.41	\$91,999.87
Degree Audit System Specialist	3456	E	20	\$35,680.55	\$58,744.46
Dental Clinic Assistant	4482	NE	14	\$25,800.00	\$42,477.12
Dental Clinical Associate	3321	E	21	\$37,464.58	\$61,681.68
Dental Clinic Supervisor	4103	E	27	\$50,206.12	\$82,659.34
Desktop Manager	3544	E	23	\$41,304.70	\$68,004.05
Desktop Support Technician	4452	NE	14	\$25,800.00	\$42,477.12
Director, Academic Review & Improvement	3094	E	27	\$50,206.12	\$82,659.34
Director, Academic Services	3427	E	28	\$52,716.42	\$86,792.31
Director, Academic Success Center	3251	Е	26	\$47,815.35	\$78,723.19
Director, Academic Support Programs	3396	Е	30	\$60,000.00	\$98,784.00
Director, Design and Training Edison Online	3081	Е	27	\$50,206.12	\$82,659.34
Director, Development	3111	E	29	\$55,879.41	\$91,999.87
Director, Education Field Experiences	3113	E	28	\$52,716.42	\$86,792.31
Director, Exhibitions and Collections	3076	Е	30	\$60,000.00	\$98,784.00





Job Title	<u>Job</u> <u>Code</u>	<u>FLSA</u>	<u>Pay</u> <u>Grade</u>	Minimum	Maximum
Director, New Student Programs	3397	Е	27	\$50,206.12	\$82,659.34
Director, Student Life	3226	E	27	\$50,206.12	\$82,659.34
Director, Student Support Services	3225	Е	23	\$41,304.70	\$68,004.05
Director, Testing Services	3075	Е	26	\$47,815.35	\$78,723.19
Director, Upward Bound	3224	Е	23	\$41,304.70	\$68,004.05
Dispatcher/Public Safety Technician	3484	NE	14	\$25,800.00	\$42,477.12
Dual Enrollment Specialist	3252	E	19	\$33,981.48	\$55,947.10
Education Specialist, Rookery Bay	3471	Е	19	\$33,981.48	\$55,947.10
eLearning Specialist	4384	NE	14	\$25,800.00	\$42,477.12
Enrollment Management Communications Specialist	3302	Е	21	\$37,464.58	\$61,681.68
Executive Assistant	3460	Е	18	\$32,363.31	\$53,282.96
Facilities Database/Systems Manager	3320	<u>E</u>	22	\$39,337.81	\$64,765.76
Financial Aid & Academic Advising Specialist	3479	NE	16	\$29,354.48	\$48,329.21
Financial Aid Assistant	4404	NE	13	\$24,150.00	\$39,760.56
Financial Aid Coordinator	4130	NE	15	\$27,956.64	\$46,027.82
Financial Aid Services Supervisor	3419	Е	18	\$32,363.31	\$53,282.96
Financial Aid Specialist	4337	NE	15	\$27,956.64	\$46,027.82
Fiscal Specialist	4477	NE	15	\$27,956.64	\$46,027.82
Fixed Asset Accountant	3494	Е	18	\$32,363.31	\$53,282.96
Foundation Assistant	3407	Е	16	\$29,354.48	\$48,329.21
Geographic Information Systems (GIS) Specialist, Rookery Bay	3473	Е	21	\$37,464.58	\$61,681.68
Graduation Specialist	4202	NE	18	\$32,363.31	\$53,282.96
Grants Development Specialist	3021	Е	22	\$39,337.81	\$64,765.76
Graphic Artist & Creative Coordinator	3032	Е	22	\$39,337.81	\$64,765.76
Health and Science Lab Manager	3379	Е	18	\$32,363.31	\$53,282.96
Horticulturist	4142	NE	15	\$27,956.64	\$46,027.82
Human Resources Representative	3395	Е	17	\$30,822.20	\$50,745.67
Information Security Officer	3332	Е	29	\$55,879.41	\$91,999.87
Instructional Assistant	4575	NE	14	\$25,800.00	\$42,477.12
Integration Support Specialist	4201	NE	18	\$32,363.31	\$53,282.96
IT Manager, Network & Security	3339	Е	30	\$60,000.00	\$98,784.00
Learning Resources Aide	4570	NE	12	\$22,000.00	\$36,220.80
Learning Resources Assistant	4380	NE	14	\$25,800.00	\$42,477.12
Learning Resources Associate	4102	NE	16	\$29,354.48	\$48,329.21
Legal Assistant	3451	Е	18	\$32,363.31	\$53,282.96
Maintenance Mechanic	4365	NE	14	\$25,800.00	\$42,477.12





Job Title	<u>Job</u> <u>Code</u>	<u>FLSA</u>	<u>Pay</u> <u>Grade</u>	Minimum	Maximum
Maintenance Technician	4140	NE	15	\$27,956.64	\$46,027.82
Manager, Applications Integration	3082	Е	27	\$50,206.12	\$82,659.34
Manager, Student Recruitment	3414	Е	26	\$47,815.35	\$78,723.19
Manager, Web Services	3256	Е	28	\$52,716.42	\$86,792.31
Marine Mechanic, Rookery Bay	4143	NE	15	\$27,956.64	\$46,027.82
Network Administrator	3543	Е	28	\$52,716.42	\$86,792.31
Nursing Support Specialist	4206	NE	15	\$27,956.64	\$46,027.82
Office Assistant	4473	NE	12	\$22,000.00	\$36,220.80
Officer	4155	NE	17	\$30,822.20	\$50,745.67
Payroll Analyst	3448	Е	19	\$33,981.48	\$55,947.10
Payroll Manager	3422	Е	30	\$60,000.00	\$98,784.00
Payroll Specialist	4187	NE	15	\$27,956.64	\$46,027.82
Planning & Assessment Analyst	3083	Е	20	\$35,680.55	\$58,744.46
Procurement Specialist	4476	NE	16	\$29,354.48	\$48,329.21
Procurement Support Clerk	4207	NE	14	\$25,800.00	\$42,477.12
Program Director, Dental Hygiene/Assisting	3230	Е	25	\$45,538.43	\$74,974.46
Program Director, Emergency Services Program	3230	Е	25	\$45,538.43	\$74,974.46
Program Director, Health Information Management	3230	Е	25	\$45,538.43	\$74,974.46
Program Director, Human Services Program	3230	Е	25	\$45,538.43	\$74,974.46
Program Director, Radiologic Technology	3230	E	25	\$45,538.43	\$74,974.46
Program Director, CVT and Respiratory Care	3230	E	25	\$45,538.43	\$74,974.46
Program Specialist	4255	NE	15	\$27,956.64	\$46,027.82
Program Support Specialist	3372	E	17	\$30,822.20	\$50,745.67
Programmer	3034	E	21	\$30,822.20	\$61,681.68
Public Relations & Marketing Associate	3031	E	23	\$41,304.70	\$68,004.05
Public Safety Technician	4160	NE	14	\$25,800.00	\$42,477.12
Purchasing Card Specialist	3207	E	19	\$33,981.48	\$55,947.10
Receiving and Distribution Clerk	4500	NE	12	\$22,000.00	\$36,220.80
Receiving and Distribution Supervisor	4171	E	17	\$30,822.20	\$50,745.67
Registration Specialist	4203	NE	14	\$25,800.00	\$42,477.12
Reports Coordinator/Programmer	3206	E	28	\$52,716.42	\$86,792.31
Research Analyst		E			
Science Lab Technician	3426 4440		20 15	\$35,680.55	\$58,744.46
		NE E		\$27,956.64	\$46,027.82
Selective Program Admissions Specialist	3344	E	16	\$29,354.48	\$48,329.21
Senior Accountant	3239	E	24	\$43,369.93	\$71,404.26
Senior Director, Development	3388	E	30	\$60,000.00	\$98,784.00
Senior Programmer Analyst	3361	Е	28	\$52,716.42	\$86,792.31





Job Title	<u>Job</u> <u>Code</u>	<u>FLSA</u>	<u>Pay</u> <u>Grade</u>	Minimum	Maximum
Senior Staff Assistant	4465	NE	15	\$27,956.64	\$46,027.82
Senior Switchboard Operator	4590	NE	13	\$24,150.00	\$39,760.56
Sergeant, Public Safety	3326	NE	20	\$35,680.55	\$58,744.46
Simulation Lab Supervisor	3247	Е	24	\$43,369.93	\$71,404.26
Simulation Technician	4403	Е	23	\$41,304.70	\$68,004.05
Staff Assistant	4470	NE	14	\$25,800.00	\$42,477.12
Student Admissions Specialist	3367	Е	15	\$27,956.64	\$46,027.82
Student Life Information Specialist	4352	NE	14	\$25,800.00	\$42,477.12
Student Life Specialist	3366	E	15	\$27,956.64	\$46,027.82
Student Records Specialist	4406	NE	14	\$25,800.00	\$42,477.12
Student Services Specialist	4205	NE	14	\$25,800.00	\$42,477.12
Student Support Services Specialist	3488	Е	15	\$27,956.64	\$46,027.82
Supervisor, Cashiering Services	3441	Е	18	\$32,363.31	\$53,282.96
Switchboard Operator	4589	NE	12	\$22,000.00	\$36,220.80
System Wide Monitoring Program Manager, Rookery Bay	3472	Е	20	\$35,680.55	\$58,744.46
Technology and Applications Administrator	3552	Е	24	\$43,369.93	\$71,404.26
Telecom Specialist	4723	NE	16	\$29,354.48	\$48,329.21
Testing Specialist	4350	NE	14	\$25,800.00	\$42,477.12
Training & Volunteer Specialist, Rookery Bay	4456	NE	16	\$29,354.48	\$48,329.21
Transfer Articulation Systems Specialist	4515	NE	14	\$25,800.00	\$42,477.12
Transfer Transcript Evaluator	4355	NE	15	\$27,956.64	\$46,027.82
UNIX Administrator	3542	Е	28	\$52,716.42	\$86,792.31
Upward Bound Coordinator	3391	Е	18	\$32,363.31	\$53,282.96
User Support Analyst	3500	Е	29	\$55,879.41	\$91,999.87
Veterans Affairs Specialist	4402	NE	17	\$30,822.20	\$50,745.67
Web Developer	3334	Е	21	\$37,464.58	\$61,681.68





Edison Collegiate High School

Charlotte Campus

<u>Job Code</u> <u>Title</u> <u>Minimum Salary</u>

Administrators

6300 Principal \$81,000.00

Instructional Administrator

6301 Assistant Principal (232 Duty Days) \$65,000.00

Instructional Staff

6302 Guidance Counselor (211 Duty Days) \$45,000.00

6303 Classroom Teacher (196 Duty Days) \$37,440.00

6303A Classroom Teacher Part-Time \$2,250.00-Bachelors

(paid per class/per semester) \$2,500.00-Masters

\$2,750.00-PhD

6304 Instructional Assistant \$14.16/Hour

High School Staff

6305 Administrative Assistant \$29,354.48 4470 Staff Assistant \$25,800.00

Temporary Staff

9200A Substitute Teacher \$11.50/Hour





Edison Collegiate High School

Lee Campus

<u>Job Code</u>	<u>Title</u>	<u>Minimum Salary</u>
-----------------	--------------	-----------------------

Administrators

6500 Principal \$81,000.00

Instructional Staff

6502 Guidance Counselor (211 Duty Days) \$46,092.00

6503 Classroom Teacher (196 Duty Days) \$38,192.00

6503A Classroom Teacher Part-Time \$2,250.00-Bachelors

(paid per class/per semester) \$2,500.00-Masters

\$2,750.00-PhD

High School Staff

6526	Coordinator, High School Operations	\$35,680.55
6505	Administrative Assistant	\$29,354.48
6507	Desktop Support Tech	\$25,800.00
6506	Student Support Assistant (211 Duty Days)	\$22,401.87

Temporary Staff

9201A Substitute Teacher \$13.50/Hour





Edison Collegiate High Schools Supplemental Schedule

<u>Supplemental Compensation</u> <u>Maximum per semester</u>

(May be prorated for partial semester service)

Major Club Sponsor \$800.00

A major club sponsor is working with students after school several days a week, sometimes in the evening and sometimes on weekends. The established club is a pivotal part of the school's activity program.

Academic/Service Club Sponsor \$400.00

An academic/service club sponsor is working with students after school more than one day a week, sometimes in the evening and sometimes on weekends. An academic club is an outgrowth of the academic program. These clubs stem from a desire of both teacher and students to explore issues and concepts in greater depth or in a different framework than the classroom. Service clubs are designed to provide opportunities for students to be of service to their school or to their community.

Special Interest Club Advisor \$200.00

A special interest club sponsor is working with students typically one day a week, rarely in the evening and almost never on weekends. A special interest club is one that is usually generated by student interest. Students identify a need for an organization and approach the principal and a prospective sponsor to ask for permission to start a new club.

Staff Development or Student Supervision

Per Title IIa guidelines, employees will be compensated at the federally established \$15.00/hour plus the current social security rate.

Professional Academic Services

Employees will be compensated at the equivalent hourly rate for their current base salary when working on items that are of academic nature but happen outside the scope of normal teaching, preparatory time or grading of student work. These special projects include but are not limited to new course development, grant-funded activities, or other duties assigned by the principal that are academic and /or content specific.

Homebound/Hospital Instruction

When a student is ill for an extended period of time and unable to attend school, he/she may have a legally binding IEP that indicates that homebound/hospital instruction is necessary. In cases that warrant this type of instructional service, high school teachers must provide that instruction and do so while being compensated at their hourly rate (plus 20% to account for preparation time) plus mileage.

^{*}Supplemental pay may not exceed \$1,600.00 per semester, excluding the amount of pay for teaching an extra period.





OPS Temporary Positions

Temporary and On-Call positions are established to meet a workload of a temporary, casual or seasonal nature and are filled on an as-needed basis. Employees in temporary OPS positions are limited to working no more than 25 hours per week and do not receive benefits except those required by statute or regulation.

<u>Job Code</u>	<u>Title</u>	Minimum Rate		
4101	Clinical Associate	\$20.06 (Varies by Department)		
PROCT	Test Proctor	\$12.50		
4592A	Upward Bound Teaching Assistant	-		
		\$10.20		
9103A	Peak Partner (On-Call)	\$10.00		
8100A	Student Assistant Tutor	\$8.00		
	Work Study			
8100A	Peer Advisor	\$10.20		
8100B	Student Peer Architect	\$8.25		
8200A	Student Resident Assistant	Stipend		
9092A	OPS College Temp	Varies		





Full-Time Instructional Faculty

A. <u>NEW FACULTY NINE-MONTH CONTRACT SALARY FOR SEMESTERS FALL AND SPRING (For those faculty whose full-time contracts began on or after August 16, 2011):</u>

SCHEDULE I:	Bachelor's Degree (Occupational areas only)	\$45,853.00
SCHEDULE II:	Master's Degree	\$47,813.15
	s 30 approved Semester Hours beyond Master's or r Hours*	\$49,771.53
0 1	s 60 approved Semester Hours beyond Master's or r Hours*	\$53,690.93
SCHEDULE V:	Doctorate	\$54,866.91

The following steps are to be followed in computing a new faculty member's salary:

- 1. The faculty member is placed on one of the five schedules above according to academic degree earned. The degree must be in the subject area to be taught.
- 2. \$200 is allowed an incoming faculty member for each year of verifiable teaching experience (10 years maximum), and this total is added to the base on the appropriate schedule.
- B. RETURNING INSTRUCTIONAL FACULTY NINE-MONTH CONTRACT FOR SEMESTER FALL AND SPRING (for those faculty whose full-time contracts began prior to August 16, 2011):

For 2011-2012, returning faculty member's contracted salary for nine (9) months (exclusive of any supplemental, substitute, overload, or unique or special contracts for instructional support services above and beyond the faculty member's usual contracted services to the College) will be increased by 3.0% on current salary effective August 16, 2011.

NOTE: No returning faculty member will earn less than the beginning salary for new faculty described in Section A., above.





*These hours must be approved by the Executive Vice President as appropriate. Verification of these hours must be accomplished prior to September 15. Verification shall be on the basis of official transcripts. The placement on a different schedule will be effective retroactively to the beginning of the contract year (the beginning of the Fall Semester for teaching faculty as listed in Section A of the Full-Time Faculty Salary Schedule.) Placement verified after the September 15 date will not be effective until the beginning of the next contract year. Once a faculty member is qualified in his or her subject area, any additional graduate hours may be counted for placement on Schedule III (Master's degree plus 30 graduate semester hours) and Schedule IV (Master's degree plus 60 graduate semester hours).

C. <u>RETURNING LEARNING RESOURCES FACULTY AND COUNSELORS ASSIGNED TO A BASIC CONTRACT OF 193 DUTY DAYS (for those faculty whose full-time contracts began prior to June 30, 2011):</u>

For 2011-2012, the returning Learning Resources Faculty member or Counselor's contracted salary for one hundred ninety-three (193) duty days (exclusive of any supplemental, substitute, overload, unique or special contracts for instructional support services above and beyond the faculty member's usual contracted services to the College) will be increased by 3% on current salary effective August 16, 2011.

D. NEW LEARNING RESOURCES FACULTY AND COUNSELORS ASSIGNED A BASIC CONTRACT OF 193 DAYS (For those faculty whose contract began on or after July 1, 2011):

Salary Amount (effective August 16, 2011) = 9-month salary as described in Section A divided by the number of duty days in a 9-month contract (166 duty days) x the total number of duty days to be worked (193 duty days).

- 1. \$200 is allowed to an incoming Learning Resources Faculty member and Counselor for each year of verifiable teaching or related academic experience (10 years maximum), and this total is added to the base on the appropriate schedule.
- E. SUPPLEMENTAL DAYS CONTRACT SALARY (DAYS CONTRACTED BEYOND THE PROFESSOR'S NORMAL CONTRACT PERIOD BUT LESS THAN A FULL SEMESTER (Effective 08/16/2011):

Salary Amount = 9-month salary divided by the number of duty days (166) in the 9-month contract x the total number of supplemental days to be worked.

F. SALARIES FOR FULL-TIME PROFESSORS USED AS SUBSTITUTES AND FOR SUPPLEMENTAL INSTRUCTIONAL HOURS (effective 08/16/11), per contact hour:

Bachelor's = \$32.24 Mater's + 60 = \$37.86 Master's = \$34.09 Doctorate = \$39.73

Master's +30 = \$35.93





G. OVERLOAD PAY (effective o8/16/2011):

Full-time professors are paid for additional teaching beyond their normal contractual commitments during a regular semester, and for all Summer A, Summer B or a Summer A and B combination full-semester teaching on a per-instructional hour basis. The amount of pay is determined by (a) the degree held by the professor, and (b) the number of instructional hours of the additional teaching, as determined in Article 6.2 of this Agreement, per instructional hour*.

Bachelor's = \$708.10 Master's = \$791.10 Master's + 30 = \$824.72 Master's + 60 = \$838.38 Doctorate = \$873.05

*Compensation for portions of an instructional hour shall be computed by multiplying the rate for one instructional hour by the appropriate fraction to be paid of the instructional hour.

H. INDEPENDENT STUDY, INDIVIDUAL PRACTICA AND INDIVIDUAL COOPERATIVE INTERNSHIPS (Effective 08/16/2010):

Full-time professors will be paid \$200.00 per student up to \$1,200 for a group of six students. Any practica taught in groups of seven or more would be compensated according to the existing wage & salary schedule. These hours will not count toward total faculty load hours.

I. HONOR'S RESEARCH

The Project Advisor will be paid \$350.00 per student. The full-time faculty member who is appointed as the Honor's Coordinator will be released from one course for the semester of the appointment.

J. DEPARTMENT CHAIR

Full-time faculty members who are appointed as Faculty Chairs will be paid a \$1,500.00 stipend for the semester of the appointment.

K. SPECIAL CONTRACTS

Special Contracts may be awarded throughout the fiscal year subject to the approval of the Board of Trustees as to the nature of the contract and the amount of compensation.





Part-Time Instructional Faculty

A. SALARIES FOR PART-TIME CREDIT INSTRUCTORS (effective Spring 2012)

1. Part-time instructors are paid on a per-course basis. Part-time instructors are limited to a schedule of up to a maximum of nine (9) credit hours and no more than ten (10) instructional hours per semester and summer. The amount of pay per course is determined by (a) the degree held by the instructor, and (b) the number of contact hours normally expected per course. For part-time instructors load hours per course refers to the total number of hours per term the instructor is normally expected to meet each class. Normally, 16 contact hours equal one load hour.

Per Assigned Load Hour		Total Salary for 3-Hour Course			
Doctorate	=	\$864.57	Doctorate	=	\$2,593.72
Master's	=	\$783.42	Master's	=	\$2,350.26
Bachelor's	=	\$701.23	Bachelor's	=	\$2,103.69

Faculty with less than a Bachelor's degree will be paid at the Bachelor's degree level.

2. The College may also wish to contract with part-time instructors for periods of time shorter than a full term. Such contracts will be based on (a) the degree held by the instructor, and (b) the actual number of contact hours to be worked.

Doctorate = \$54.04 per contact hour Master's = \$48.96 per contact hour Bachelor's = \$43.83 per contact hour

B. SALARIES FOR SUBSTITUTE INSTRUCTORS (effective Spring 2012)

Doctorate = \$37.69 per contact hour Master's = \$33.92 per contact hour Bachelor's = \$32.00 per contact hour





C. PART-TIME FACULTY WHO DO NOT COMPLETE A COURSE AS CONTRACTED ARE PAID AS FOLLOWS:

Total contract amount per course x % of class taught (see below) = Salary to be paid

% of class taught = number of sessions taught ÷ total number of sessions scheduled

Example: The course is scheduled to be taught 2 times per week for 16 weeks = 32 sessions. Each class is 75 minutes. The contract amount is \$2,169.00. The faculty member taught 21 sessions.

- (1) Total minutes scheduled for this course are 32 sessions x 75 minutes = 2,400 minutes.
- (2) Total minutes faculty member taught is 21 sessions x 75 minutes = 1,575 minutes.
- $(3) 1,575 \div 2,400 = 65.6\%$
- (4) The faculty member would be paid $$2,169.00 \times .656 = $1,422.86$.

D. SUBSTITUTES FOR ABOVE COURSES ARE PAID AS FOLLOWS:

Number of class days x hours per day taught = total hours taught x amount paid per hour (using Substitute Salary Schedule) = $\underline{SALARY\ PAID}$.

E. AUTHORIZED REASSIGNMENTS

Adjunct faculty members may be reassigned or released from a course(s) in order to perform curriculum development, instructional supervision, student services, or other related work other than classroom instruction. These activities are compensated in accordance with Section A, number 1 of this Section. The specific terms and conditions of these special contracts will be determined by the College in view of program or service needs and delineated in a special contract letter to the Adjunct faculty member.

F. INDEPENDENT STUDY, INDIVIDUAL PRACTICA AND INDIVIDUAL COOPERATIVE INTERNSHIPS (Effective 8/16/2011):

Adjunct professors will be paid \$200.00 per student up to \$1,200 for a group of six students. Any practica taught in groups of seven or more would be compensated according to the existing wage and salary schedule. These hours will not count toward total faculty load hours.





Non-Credit Instruction

A. CONTINUING WORKFORCE EDUCATION INSTRUCTION

A non-credit continuing education instructor is paid an hourly rate within a wage range determined by internal and external market conditions and based on verifiable, professional related experience. The amount of hours paid per course is determined by the number of contact hours normally expected per course. The wage range provides the College the ability to generate revenue at least equal to the full cost of instruction. The specific cost for each class must be specified in the contract for that class.

Arts & Crafts classes

Vocational

Health

Professional/Corporate CE training

Speech Pathology

Dental Hygienist Local Anesthesia

\$25.00 - \$35.00 per hour

\$25.00 - \$40.00 per hour

\$25.00 - \$40.00 per hour

\$80.00 per hour

B. SPECIAL FEES FOR EDISON STANDARDIZED TEST PREPARATION AND ADMINISTRATION

1. Special fees may be paid to persons selected by an appropriate administrator to administer Edison State College standardized testing sessions during non-duty hours.

The fee schedule for such special fees for Fair Labor Standards Act (FLSA) exempt employees will be as follows:

Room Supervisor \$14.50 per hour Proctor \$12.50 per hour

The fee schedule for such special fees for FLSA non-exempt employees will be in accordance with the overtime compensation laws specified in the Fair Labor Standards Act.

The appropriate administrator will assign specific duties and responsibilities of Room Supervisors and Proctors to the persons selected in accordance with the particular test(s) to be administered.

2. CLAST Review Instructor \$26.00 per contact hour





Benefits Schedule

- 1. RETIREMENT: Edison State College employees participate in the Florida Retirement System. Eligible employees may elect to withdraw from the Florida Retirement System and participate in an optional retirement program. Contributions will be made to the FRS by eligible employees and the College, as provided in the FRS membership guidelines, statutes, policies and/or rules.
- **2. MEDICAL INSURANCE**: The College pays 100% of the premium for all full-time employees. Coverage is provided by Florida Blue. Dependent coverage is available at the employees' cost.
- **3. LIFE INSURANCE**: A \$15,000 term life and accidental death/dismemberment policy is provided for all full-time Edison employees. This coverage is purchased by the College at a cost of approximately \$40.00 per year per employee. Additional supplemental term life insurance may be purchased by the employee.
- **4. LONG-TERM DISABILITY INSURANCE**: The College will pay 100% of the premium for all full-time employees. Coverage is provided by Standard Insurance Company. Short-term disability insurance may be purchased by the employee.
- 5. **VOLUNTARY DEFERRED COMPENSATION PLAN**: 403(b) Match Plan For non-faculty full time employees, the College will match up to 3% of the employee's salary if the employee is contributing an equal portion to the annuity program.
- 6. VACATION LEAVE: Full-time Professional and Career Service staff with 0-60 months of service earns 12 days vacation leave each year (one day per month). The rate increases to 15 days per year for employees with 61-120 months of service, and 18 days per year for employees with 121 months or more. Full-time administrators earn 24 days per year and executives earn 30 days per year.
- **7. SICK LEAVE**: All full-time employees accrue one day of sick leave per month of service (given they have worked the majority of the month). This leave may be accumulated from year to year. Sick leave may also be approved for illness or death of an immediate member of the family or household, or other close relative.
- **8. PERSONAL LEAVE**: Employees are entitled to use four days of sick leave as personal leave days during each fiscal year, which may be charged to the employee's unused sick leave. Personal leave days do not accumulate from year to year.
- **9. HOLIDAYS**: Most national holidays are observed by the College as non-duty days.





10. EDUCATION BENEFITS:

<u>Tuition Scholarships</u> allow eligible employees or dependents (as defined by policy) to take some Edison State college credit classes per college operating policy. The scholarship may also apply to employees taking some non-credit classes.

<u>Tuition Reimbursement</u> pays a designated amount for eligible regular status, full time employee's coursework at another accredited institution (as defined by policy). Tuition reimbursement is based on the availability of funds during each fiscal year.

11. **ALTERNATIVE PLAN TO SOCIAL SECURITY**: The Alternate Plan to Social Security is provided to adjunct instructors (both credit and non-credit), substitute instructors, clinical associates/fire academy instructors, clinical supervisors, clinical assistants and nursing preceptors. These employees contribute 7.5% of salary to purchase tax sheltered annuities instead of contributing 6.2% to Social Security.

*Additional benefits may be available at the employee's expense.



